CHANNEL ISLANDS BEACH COMMUNITY SERVICES DISTRICT

OPERATING & CAPITAL BUDGET FY 2019 - 2020



Board of Directors:

Kristina Brewer, President Bob Nast, Vice President Jared Bouchard, Director Sean Debley, Director Marcia Marcus, Director

Budget Preparation Team:

Akbar Alikhan, General Manager Pete Martinez, Deputy General Manager / Operations Manager CJ Dillon, Office Manager Erika Davis, Clerk of the Board

Glossary of Terms	
High Level	
Operating Budget	Expected future costs and forecasted income over the course of a fiscal year.
Capital Improvement Program	Short-range plan which identifies capital projects and equipment purchases, with anticipated costs associated with each project for each fiscal year.
Enterprise	A segregated account from other funds and accounts of the District with the intent that revenues generated by the enterprise will only be used to fund the operations and capital of the enterprise. District has Water, Sewer, and Solid Waste Enterprises.
Enterprise Allocation	Amount of overhead costs that is attributable to a particular enterprise fund.
Maintenance Improvement	Funds spent on District assets to maintain functionality or prolong life of said improvement.
Fund Delence	
Fund Balance	Funds reserved for large anticipated expenses related to the
Capital Reserve	procurement and/or construction of capital assets. Currently set at 3.5% of District asset value.
Operating Reserve	Funds reserved for unexpected shortages of cash flows to allow the District to pay obligations. Currently set at 25% of Operating Expenses, or 90 days of operations.
Rate Stabilization Reserve	Funds reserved to weather sharp unanticipated changes in District costs, to smooth rate adjustments over time, rather than cause rate spikes. Set at 10% of annual operating expenses.
Beginning Balance	Amount of funds in the account at the beginning of a new fiscal year – July 1.
Ending Balance	Amount of funds in the account at the end of a fiscal year – June 30.
Accounting	
Operating Revenues	Cash proceeds from providing water, sewer, or trash services.
Operating Expenses	Costs incurred from providing water, sewer, or trash services.
Net Operating Income	Operating Revenues less Operating Expenses.
Other Revenues	Proceeds generated from non-service activities.
Debt Service	Annual payments towards loans and bonds in the current year.
Debt-to-Equity Ratio	Net Operating Income divided by Debt Service. Ratio must be kept above 1.25 to maintain covenants stipulated by creditors.

Glossary of Terms	
Reserves	
Reserve Contribution	Cash set aside for transfer to one of three reserve accounts for each enterprise.
Unrestricted	Reserve funds set aside for District's operating activities without a prescribed policy minimum or specific function.
Board Restricted	Reserve funds set aside to meet the District's adopted financial policies with respect to minimum targets for Operating Reserve, Rate Stabilization Reserve, and Capital Reserve.
Outside Restricted	Reserve funds set aside to meet bond covenants as stipulated by creditors. Funds also contain customer deposits.
Timeline	
Adopted	Program costs approved by Board prior to the start of current fiscal year.
Actual Through	Program costs that have been incurred as of a particular date during the fiscal year.
Projected	Estimated program costs by the end of the fiscal year based current expenditures and remaining anticipated obligations.
Proposed	Requested budget amount for upcoming fiscal year.
Carryover	Unspent capital project funds from a previously approved capital year that is encumbered for use in current fiscal year for same project.
Expended	Portion of capital project funds from previous fiscal year(s) that was spent towards project costs.

Commonly Used Al	obreviations
ACWA	Association of California Water Agencies
ACWA/JPIA	ACWA Joint Powers Insurance Authority
АМІ	Advanced Metering Infrastructure
AWA	Association of Water Agencies
AWWA	American Water Works Association
CalPERS	California Public Employees Retirement System
CASA	California Association of Sanitation Agencies
CCC	Cross Connection Compliance
ССТV	Closed Circuit Television
CCWUA	Channel Counties Water Utilities Agency
CIBERT	Channel Islands Beach Emergency Response Team
CIP	Capital Improvement Budget
COLA	Cost of Living Adjustment
CSDA	California Special Districts Association
CWEA	California Water Environment Association
FY	Fiscal Year
1&1	Inflow and Infiltration (into sewer collection system)
LAFCO	Local Agency Formation Commission
LGFA	Local Government Finance Act
MOU	Memorandum of Understanding
NASSCO	National Association of Sewer Service Companies
PHWA	Port Hueneme Water Agency
R & M	Repair & Maintenance
SCADA	Supervisory Control and Data Acquisition
SDHS	State Department of Health Services
SWRCB	State Water Resources Control Board
VCEHD	Ventura County Environmental Health Division
VCSDA	Ventura County Special Districts Association
WAN	Wide Area Network
WPD	atershed Protection District

ALLOCATION METHODS

The District is comprised of three enterprise funds – Water Enterprise, Sewer Enterprise, and Solid Waste Enterprise. The revenues generated by each enterprise are used to support operational activities for only that same enterprise. While several budget items are entirely attributable to a single enterprise, there are many others that are shared between more than one enterprise. To appropriately assign shared costs to each enterprise, an allocation method, or basis for splitting costs is employed. The table below shows the name of the allocation method, the percentage of costs distributed to each enterprise, and the description.

Allocation Method	Water	Sewer	Trash	Community	Description
Water Only	100%	0%	0%	0%	Allocated entirely to Water Enterprise.
Sewer Only	0%	100%	0%	0%	Allocated entirely to Sewer Enterprise.
Solid Waste Only	0%	0%	100%	0%	Allocated entirely to Solid Waste Enterprise.
Comm Svc Only	0%	0%	0%	100%	Allocated entirely to Community Service Account.
Equal Distribution	33%	34%	33%	0%	Split equally among Water, Sewer, and Solid Waste Enterprises.
Staff Time	39%	40%	19%	2%	Split based on how staff time is spent.
Expense Basis	36%	42%	22%	0%	Split based on ratio of operating expenses from each enterprise.
Revenue Basis	41%	44%	15%	0%	Split based on ratio of revenues from each enterprise.
Rev. Water/Sewer	49%	52%	0%	0%	Split based on ratio of revenues from only Water and Sewer.
Ops Time	43%	41%	14%	2%	Split based on how Operations staff time is spent.
Interest Earnings	35%	55%	10%	0%	Split based on interest generated by each enterprise.

iv

FY 2019 - 2020 OPERATING BUDGET

			Adopted	Actual Through	Projected	Adopted	Percent		Water Enter	orise		Sewer Enter	orise	Soli	id Waste En	terprise	Comm	unity Se	rvice		
Sheet No.		Account	FY 2018 - 2019	1/31/2019	June 2019	FY 2019 - 2020	Expended		\$	%		\$	%		\$	%	\$		%		Total
	OPERATING REVENUES																				
	Rate Revenues																				
1	Water Revenue	3110	2,021,000		2,092,262	2,198,000	104%		2,198,000	100%		0	0%		0	0%		0	0%		2,198,000
2	Sewer Revenue	3120	2,180,000		2,170,373	2,270,000	100%		0	0%		2,270,000	100%		0	0%		0	0%		2,270,000
3	Solid Waste Revenue	3130	731,000		694,832	731,000	95%		0	0%		0	0%		731,000	100%		0	0%		731,000
	Total Rate Revenues		\$ 4,932,000		\$ 4,957,467	\$ 5,199,000	101%	\$	2,198,000		\$	2,270,000		\$	731,000		\$	-		\$	5,199,000
	OPERATING EXPENSES																				
	OPERATING EXPENSES																				
	Water System Expense																				
4	PHWA Water Contract	4210	740,000	253,533	650,000	810,000	88%		810,000	100%		0	0%		0	0%		0	0%		810,000
5	Water Sampling	4215	17,000	6,655	14,000	16,000	82%		16,000	100%		0	0%		0	0%		0	0%		16,000
6	SWRCB Annual Admin Fee	4220	12,700	12,850	13,000	14,000	102%		14,000	100%		0	0%		0	0%		0	0%		14,000
7	Annual Water Quality Report	4225	4,000	0	4,000	4,000	100%		4,000	100%		0	0%		0	0%		0	0%		4,000
8	Cross Connect Contract Charge	4230	1,700	840	1,680	1,800	99%		1,800	100%		0	0%		0	0%		0	0%		1,800
9	Water Repair & Maintenance	4235	91,000	86,567	110,000	130,000	121%		130,000	100%		0	0%		0	0%		0	0%		130,000
10	Telemetry	4240	11,000	1,603	6,000	11,000	55%		11,000	100%		0	0%		0	0%		0	0%		11,000
	Total Water System Expense		\$ 877,400		\$ 798,680	\$ 986,800	91%	\$	986,800		\$	-		\$	-		\$	-		\$	986,800
	Sewer System Expense																				
11	Wastewater Transportation	4260	840,000	215,341	823,022	830,000	98%		0	0%		830,000	100%		0	0%		0	0%		830,000
12	Sewer Repair & Maintenance	4265	121,000	59,574	115,000	114,000	95%		0	0%		114,000	100%		0	0%		0	0%		114,000
13	Telemetry	4270	33,000	5,703	16,600	38,000	50%		0	0%		38,000	100%		0	0%		0	0%		38,000
14	Power	4275	18,000	10,429	17,000	20,000	94%		0	0%		20,000	100%		0	0%		0	0%		20,000
	Total Sewer System Expense		\$ 1,012,000		\$ 971,622	\$ 1,002,000	96%	\$	-		\$	1,002,000		\$	-		\$	-		\$	1,002,000
45	Trash Expense	1005	500.000	050.040	540,000	500.000	0.0%		0	00/		0	00/		500.000	4000/		0	00/		500.000
15	Contract Trash Services Total Trash Expense	4285	528,000 \$ 528,000	258,248	516,000 \$ 516,000	528,000 \$ 528,000	98% 98%	\$	0	0%	\$	0	0%	\$	528,000 528,000	100%	\$	-	0%	¢	528,000 528,000
			\$ 520,000		\$ 510,000	φ 320,000	9070	Ψ	-		Ψ	-		Ψ	320,000		ψ	-		ψ	520,000
	Maintenance Expenses																				
16	Gasoline	4310	15,000	5,422	10,000	15,000	67%		6,450	43%		6,150	41%		2,100	14%		300	2%		15,000
17	Vehicle Maintenance	4320	10,000	5,735	9,000	10,000	90%		4,300	43%		4,100	41%		1,400	14%		200	2%		10,000
18	Building Security	4330	1,600	972	2,000	3,000	125%		990	33%		1,020	34%		990	33%		0	0%		3,000
19	Building Maintenance	4340	9,000	2,797	7,000	12,000	78%		3,960	33%		4,080	34%		3,960	33%		0	0%		12,000
20	Signs & Banners	4350	1,500	969	1,500	1,500	100%		495	33%		510	34%		495	33%		0	0%		1,500
21	Public Landscaping	4360	9,200	2,526	2,593	4,500	28%		0	0%		0	0%		0	0%		4,500	100%		4,500
22	Employee Workplace Safety	4370	5,000	800	2,500	5,000	50%		2,150	43%		2,050	41%		700	14%		100	2%		5,000
23	Emergency Preparedness	4380	1,500	750	1,200	1,500	80%		0	0%		0	0%		0	0%		1,500	100%		1,500
	Total Maintenance Expenses		\$ 52,800		\$ 35,793	\$ 52,500	68%	\$	18,345		\$	17,910		\$	9,645		\$	6,600		\$	52,500

FY 2019 - 2020 OPERATING BUDGET

			Adopted	Actual Through	Projected	Adopted	Percent	Water Ente	rprise	Sewer Enterp	orise	Solid Waste En	terprise	Communit	v Ser	vice	
Sheet No.		Account	FY 2018 - 2019	1/31/2019		FY 2019 - 2020	Expended	\$. %	\$	%	\$. %	\$		%	Total
	Salaries & Benefits																
24	Regular Salaries	4400	646,000	431,634	654,000	673,000	101%	262,470	39%	269,200	40%	127,870	19%	13,4	60	2%	673,000
25	Payroll Taxes	4500	19,000	8,856	16,000	19,000	84%	7,410	39%	7,600	40%	3,610	19%	3	80	2%	19,000
26	Group Insurance	4525	119,000	76,947	103,000	119,000	87%	46,410	39%	47,600	40%	22,610	19%	2,3	80	2%	119,000
27	Retirement Benefits	4550	64,600	27,120	58,300	68,900	90%	26,871	39%	27,560	40%	13,091	19%	1,3	78	2%	68,900
28	Uniforms	4575	3,900	2,626	3,939	3,900	101%	1,677	43%	1,599	41%	546	14%		78	2%	3,900
29	Workers' Comp Insurance	4600	14,000	8,808	17,600	13,000	126%	5,070	39%	5,200	40%	2,470	19%	2	60	2%	13,000
30	Employee Education	4650	17,500	10,111	17,500	18,000	100%	7,020	39%	7,200	40%	3,420	19%	3	60	2%	18,000
	Total Salaries & Benefits		\$ 884,000		\$ 870,339	\$ 914,800	98%	\$ 356,928		\$ 365,959		\$ 173,617		\$ 18,2	96		\$ 914,800
	Administrative Expenses																
31	Regular Board Payments	5010	7,650	4,300	8,600	9,000	112%	3,510	39%	3,600	40%	1,710	19%	1	80	2%	9,000
32	Special Board Meetings	5020	2,350	800	1,300	2,350	55%	917	39%	940	40%	447	19%		47	2%	2,350
33	Board/ Committee Expenses	5030	1,500	321	1,500	1,000	100%	390	39%	400	40%	190	19%		20	2%	1,000
34	Board Conferences & Seminars	5040	6,000	253	1,000	5,000	17%	1,950	39%	2,000	40%	950	19%	1	00	2%	5,000
35	Travel & Lodging	5050	8,500	5,705	8,500	8,500	100%	3,315	39%	3,400	40%	1,615	19%	1	70	2%	8,500
36	District Dues & Memberships	5100	20,000	18,037	21,000	22,000	105%	9,402	43%	8,571	39%	3,806	17%	2	21	1%	22,000
37	Office Supplies	5210	7,150	5,373	7,150	7,500	100%	2,475	33%	2,550	34%	2,475	33%		0	0%	7,500
38	On-Line Bill Paying	5215	7,000	3,528	6,000	7,000	86%	2,870	41%	3,080	44%	1,050	15%		0	0%	7,000
39	Communications	5220	13,500	9,752	15,500	16,000	115%	5,280	33%	5,440	34%	5,280	33%		0	0%	16,000
40	Printing & Publications	5230	6,000	3,002	6,000	6,000	100%	1,980	33%	2,040	34%	1,980	33%		0	0%	6,000
41	Postage & Shipping	5240	15,000	16,000	16,000	15,000	107%	4,950	33%	5,100	34%	4,950	33%		0	0%	15,000
42	Miscellaneous Office Expense	5250	12,000	9,433	14,000	13,200	117%	5,364	41%	5,711	43%	2,077	16%		48	0%	13,200
43	Office Utilities	5260	3,500	1,480	2,900	3,800	83%	1,254		1,292	34%	1,254	33%		0	0%	3,800
44	Office Equipment Maintenance	5290	10,000	5,730	9,000	8,000	90%	2,640		2,720	34%	2,640	33%		0	0%	8,000
45	Asset Replacement	5295	35,000	2,137	35,000	49,000	100%	17,668		18,351	37%	12,981	26%		0	0%	49,000
46	Insurance	5400	39,000	25,653	39,000	39,000	100%	15,990	41%	17,160	44%	5,850	15%		0	0%	39,000
47	Legal Services	5510	55,000	51,625	65,000	60,000	118%	36,400		17,600	29%	6,000	10%		0	0%	60,000
48	Accounting Services	5520	50,000	31,000	45,000	48,000	90%	19,680		21,120	44%	7,200	15%		0	0%	48,000
49	Computer Services & Subscriptions	5530	18,000	10,401	17,000	19,000	94%	7,790		8,360	44%	2,850	15%		0	0%	19,000
50	Engineering Services	5540	60,000	32,690	55,000	60,000	92%	24,600		26,400	44%	9,000	15%			0%	60,000
51	Bank & Trustee Fees	5560	4,000	2,500	4,000	4,000	100%	1,640		1,760	44%	600	15%			0%	4,000
52	Other Professional Services	5565	10,000	3,718	8,000	10,000	80%	4,100		4,400	44%	1,500	15%			0%	10,000
53	Legal Notices Publication	5600	5,000	90	1,000	3,000	20%	990		1,020	34%	990	33%		0	0%	3,000
54	Public Information & Outreach	5650	16,000	740	5,000	14,000	31%	4,620		 4,760	34%	4,620	33%		0	0%	14,000
	Total Administrative Expenses		\$ 412,150		\$ 392,450	\$ 430,350	95%	\$ 179,775		\$ 167,775		\$ 82,014		\$ 7	87		\$ 430,350
	TOTAL OPERATING EXPENSES		\$ 3,766,350	\$-	\$ 3,584,884	\$ 3,914,450		\$ 1,541,848		\$ 1,553,644		\$ 793,276		\$ 25,6	83		\$ 3,914,450
	NET OPERATING INCOME		\$ 1,165,650		\$ 1,372,583	\$ 1,284,550		\$ 656,152		\$ 716,356		\$ (62,276)		\$ (25,6	83)		\$ 1,284,550

FY 2019 - 2020 OPERATING BUDGET

			Adopted	Actual Through	Projected	Adopted	Percent		Water Enterp	orise	Sewer Enterp	orise	Solid Waste En	terprise	Co	mmunity Se	rvice	
neet No.		Account	FY 2018 - 2019	1/31/2019	June 2019	FY 2019 - 2020	Expended		\$	%	\$	%	\$. %		\$	%	Total
	OTHER REVENUES																	
55	Interest Earnings	6100	38,000	27,656	35,000	38,000	92%		13,300	35%	20,900	55%	3,800	10%		0	0%	38,000
56	Penalty Revenue	6200	36,000	18,138	25,000	25,000	69%		2,500	10%	2,500	10%	2,500	10%		17,500	70%	25,000
57	Secured & Unsecured Taxes	6320	65,000	43,596	65,000	66,000	100%		0	0%	0	0%	0	0%		66,000	100%	66,000
	TOTAL OTHER REVENUES		\$ 139,000		\$ 125,000	\$ 129,000	90%	\$	15,800		\$ 23,400		\$ 6,300		\$	83,500		\$ 129,000
																		-
	DEBT OBLIGATIONS																	
58	2012 Water Revenue Bonds	2805	313,000	312,834	312,834	313,000	100%		313,000	100%	0	0%	0	0%		0	0%	313,000
59	2016 Sewer Refunding Bonds	2855	191,000	146,290	186,991	191,000	98%		0	0%	191,000	100%	0	0%		0	0%	191,000
60	CSDA Loan - Smart Meter Project	2700				85,000			41,225	49%	43,775	52%	0	0%		0	0%	85,000
	TOTAL DEBT OBLIGATION		\$ 504,000		\$ 499,825	\$ 504,000	99%	\$	354,225		\$ 234,775		\$-		\$	-		\$ 589,000
	OTHER BUDGET ITEMS																	
61	Allocation of Community Service	N/A	50,000	0	0	50,000	0%		24,250	49%	25,750	52%	0	0%		(50,000)	0%	0
	TOTAL OTHER BUDGET ITEMS		\$ 50,000		\$-	\$ 50,000		\$	24,250		\$ 25,750		\$-		\$	(50,000)		\$ -
	AVAILABLE FOR CAPITAL & RESERVE	S	\$ 750,650	\$-	\$ 997,758	\$ 859,550		\$	293,477		\$ 479,231		\$ (55,976)		\$	107,817		\$ 824,550
	RESERVE CONTRIBUTIONS																	
	Unrestricted																	
	Water								0		0		0			0		0
	Sewer								0		0		0			0		0
	Solid Waste								0		0		0			0		0
	Community Reserves								0		0		0			107,817		107817
	Total Unrestricted Contributions							\$	-		\$ -		\$-		\$	107,817		\$ 107,817
	Board Restricted																	
	Water Operations Reserve								0		0		0			0		0
	Water Rate Stabilization								20,000		0		0			0		20,000
	Water Capital Reserve								273,500		0		0			0		273,500
	Sewer Operations Reserve								0		0		0			0		0
	Sewer Rate Stabilization								0		0		0			0		0
	Sewer Capital Reserve								0		479,200		0			0		479,200
	Solid Waste Operations Reserve								0		0		0			0		0
	Solid Waste Rate Stabilization								0		0		(55,976)			0		(55,976)
	Solid Waste Capital Reserve								0		0		0			0		0
	Total Board Restricted Contributions							\$	293,500		\$ 479,200		\$ (55,976)		\$	-		\$ 716,724
								1										
	Outside Restricted																	
	Water								0		0		0			0		0
	Sewer								0		0		0			0		C
	Solid Waste								0		 0		0			0		0
	Total Outside Restricted Contributions							\$	-		\$ -		\$-		\$	-		\$ -
	AVAILABLE AFTER RESERVE CONTRI	BUTIONS							\$0		\$0		\$0			\$0		\$0

WATER ENTERPRISE

Water Revenue

Account Number:	3110
Budget Line Item:	1

Account Description:

All water sales revenues from flat meter charges and volumetric water sales from all customer classes.

Changes for FY 2019 - 2020:

Revenue adjustment of 3% effective July 15, 2019 per Proposition 218 notice issued in September 2016.

Dude	of E	Page	
Budg	jet c	bacr	\up

Water Revenue		
Meter Flat Rate	\$ 1,173,281	53.4%
Water Usage Charges	\$ 1,024,502	46.6%
Total	\$ 2,197,783	100%

Rounded To: 3 \$ 2,198,000

	Adopted FY 2018 - 2019		tual Through 1/31/2019	Projected June 2019	Adopted FY 2019 - 2020		
Water Revenue	\$ 2,021,000	\$	1,172,047	\$ 2,092,262	\$	2,198,000	

SEWER ENTERPRISE Sewer Revenue

Account Number:3120Budget Line Item:2

Account Description:

All sewer revenues from fixed charges and volumetric sewage usage charges from approximately 2236 sewer connections.

Changes for FY 2019 - 2020:

Revenue adjustment of 6% effective July 15, 2019 per Proposition 218 notice issued in September 2016. Payment from County Watershed Protection District (WPD) for diverting stormwater into District's sewage collection system to improve coastal water quality is anticipated in FY 2021. No additional revenue in FY 2020.

Budget Backup

Sewer Revenue	
Fixed Charges	\$ 675,670
Sewer Usage Charges	\$ 693,024
Operational Offset from Oxnard	\$ 898,247
San Nicholas Stormwater Diversion - County WPD	\$ -
Total	\$ 2,266,941

Rounded To: \$ 2,270,000

	Adopted FY 2018 - 2019				tual Through Pro 1/31/2019 Jur			Adopted 2019 - 2020
Sewer Revenue	\$	2,180,000	\$	746,448	\$	2,170,373	\$	2,270,000

TRASH ENTERPRISE Solid Waste Revenue

Account Number:	3130
Budget Line Item:	3

Account Description:

All trash revenues from flat trash service charges, walk-in service, and large bin rental.

Changes for FY 2019 - 2020:

Revenue adjustment of 2.5% effective July 15, 2019per Proposition 218 notice issued in September 2016. Will require approximately \$25,000 from reserves to balance Enterprise for FY 2019-2020.

Budget Backup

Solid Waste Revenue

EJ Harrison Contract Costs	\$ 730,052
Total	\$ 730,052

Rounded To: \$ 731,000

	lopted 18 - 2019	tual Through 1/31/2019	Projected June 2019	dopted 019 - 2020
Solid Waste Revenue	\$ 731,000	\$ 388,800	\$ 694,832	\$ 731,000

WATER ENTERPRISE PHWA Water Contract

Account Number:	4210
Budget Line Item:	4

Account Description:

Water supply costs from the Port Hueneme Water Agency.

Changes for FY 2019 - 2020:

Anticipated increase in PHWA water supply costs.

Budget Backup

PHWA Water Contract	Quantity	Rate		Allocation	
Monthly Fixed Costs	12	\$ 30,000	\$	360,000	Water Only
Variable Water Purchase Costs	500	\$ 900	\$	450,000	Water Only
Total			\$	810,000	

Rounded To: \$ 810,000

	Adopted		Actual Through			Projected	Adopted		
	FY 2018 - 2019		1/31/2019			June 2019	FY 2019 - 2020		
PHWA Water Contract	\$	740,000	\$	253,533	\$	650,000	\$	810,000	

Enterprise Allocation		Ca	alculated	Rounded
Water	100%	\$	810,000	\$ 810,000
Sewer	0%	\$	-	\$ -
Trash	0%	\$	-	\$ -
Community	0%	\$	-	\$ -
Total	100%	\$	810,000	\$ 810,000

WATER ENTERPRISE Water Sampling

Account Number:	4215
Budget Line Item:	5

Account Description:

Weekly bacteriological sampling and analyses required by the State Water Resources Control Board (SWRCB). Results are submitted to SWRCB via the District's monthly report every month.

Changes for FY 2019 - 2020:

Anticipated increase in PHWA water supply costs.

Budget Backup

Water Sampling	Quantity	Rate		Total	Allocation
Weekly Sampling Costs	52	\$ 150	\$	7,800	Water Only
Lead and Copper Testing	1	\$ 1,200	\$	1,200	Water Only
Disinfection Monitoring	1	\$ 2,500	\$	2,500	Water Only
Miscellaneous Testing	1	\$ 2,100	\$	2,100	Water Only
Hardness, Nitrate Monitoring	1	\$ 2,100	\$	2,100	Water Only
Total			\$	15,700	

Rounded To: \$ 16,000

	Adopted FY 2018 - 2019		Actual Through 1/31/2019		Projected June 2019	Adopted FY 2019 - 2020		
Water Sampling	\$	17,000	\$	6,655	\$ 14,000	\$	16,000	

Enterprise Allocation		Ca	lculated	Rounded
Water	100%	\$	15,700	\$ 16,000
Sewer	0%	\$	-	\$ -
Trash	0%	\$	-	\$ -
Community	0%	\$	-	\$ -
Total	100%	\$	15,700	\$ 16,000

WATER ENTERPRISE SWRCB Annual Admin Fee

Account Number:	4220
Budget Line Item:	6

Account Description:

Regulatory fees due to the State Water Resources Control Board, the State Regulatory Agency overseeing community water systems.

Changes for FY 2019 - 2020:

Budget Backup

SWRCB Annual Admin Fee	Total	Allocation
Base Fee	\$ 10,000	Water Only
Inspections & Compliance Tracking	\$ 4,000	Water Only
Total	\$ 14,000	

Rounded To: \$ 14,000

					AdoptedActual ThroughProjectedFY 2018 - 20191/31/2019June 2019					Adopted FY 2019 - 2020		
SWRCB Annual Admin Fee	\$	12,700	\$	12,850	\$	13,000	\$	14,000				

Enterprise Allocation		Ca	lculated	Rounded
Water	100%	\$	14,000	\$ 14,000
Sewer	0%	\$	-	\$ -
Trash	0%	\$	-	\$ -
Community	0%	\$	-	\$ -
Total	100%	\$	14,000	\$ 14,000

WATER ENTERPRISE Annual Water Quality Report

Account Number:	4225
Budget Line Item:	7

Account Description:

Consumer Confidence Report to District Customers as mandated by the State Water Resources Control Board requirements.

Changes for FY 2019 - 2020:

Increase due to higher printing and design costs to use required notice as a community outreach opportunity via postal mail.

Budget Backup

Annual Water Quality Report	Total	Allocation
Design, Print, and Mailing Costs	\$ 4,000	Water Only
Total	\$ 4,000	

Rounded To: \$ 4,000

	Adopted FY 2018 - 2019		Actual Through 1/31/2019		Projected June 2019	Adopted FY 2019 - 2020		
Annual Water Quality Report	\$	4,000	\$	-	\$ 4,000	\$	4,000	

Enterprise Allocation		C	Calculated	Rounded
Water	100%	\$	4,000	\$ 4,000
Sewer	0%	\$	-	\$ -
Trash	0%	\$	-	\$ -
Community	0%	\$	-	\$ -
Total	100%	\$	4,000	\$ 4,000

WATER ENTERPRISE Cross Connect Contract Charge

Account Number:	4230
Budget Line Item:	8

Account Description:

Cross Connection Control contract, with the County of Ventura, Environmental Health Department (VCEHD). Required monitoring of backflow devices in the District to insure against cross connections failures between potable and non-potable water systems in the District. Enforcement of CCC compliance remains with the District, however testing and repairs are done by private certified firms.

Changes for FY 2019 - 2020:

Budget Backup

Cross Connect Contract Charge	Quantity	 Rate	Total	Allocation
Quarterly Testing	4	\$ 450	\$ 1,800	Water Only
Total			\$ 1,800	

Rounded To: \$ 1,800

	Adopted Actual Through FY 2018 - 2019 1/31/2019					Adopted FY 2019 - 2020		
Cross Connect Contract Charge	\$	1,700	\$	840	\$	1,680	\$	1,800

Enterprise Allocation		Ca	lculated	Rounded
Water	100%	\$	1,800	\$ 1,800
Sewer	0%	\$	-	\$ -
Trash	0%	\$	-	\$ -
Community	0%	\$	-	\$ -
Total	100%	\$	1,800	\$ 1,800

WATER ENTERPRISE Water Repair & Maintenance

Account Number:	4235
Budget Line Item:	9

Account Description:

Costs for routine repairs to water distribution system for both services and materials.

Changes for FY 2019 - 2020:

Increases to on-call repairs to address service and main line breaks. Increase to No Dez contract costs. Reduction in water meter replacement costs.

Budget Backup

Water Repair & Maintenance	Total	Allocation
Water Meters	\$ 1,500	Water Only
Water Meter Boxes	\$ 1,000	Water Only
Water Meter Lids	\$ 500	Water Only
Copper Tubing	\$ 3,000	Water Only
Valves	\$ 12,000	Water Only
Couplings & Adapters	\$ 2,900	Water Only
Saddles	\$ 1,800	Water Only
Repair clamps	\$ 2,000	Water Only
Dresser couplings	\$ 1,500	Water Only
Pipe	\$ 3,000	Water Only
Traffic plates	\$ 1,500	Water Only
No Dez	\$ 35,000	Water Only
On-Call Emergency Repair	\$ 55,000	Water Only
Backflow Testing	\$ 1,000	Water Only
Concrete	\$ 4,000	Water Only
Ashphalt	\$ 4,000	Water Only
Total	\$ 129,700	

Rounded To: \$

130,000

	 Adopted Actual Through FY 2018 - 2019 1/31/2019						Adopted FY 2019 - 2020		
Water Repair & Maintenance	\$ 91,000	\$	86,567	\$	110,000	\$	130,000		

Enterprise Allocation		Ca	alculated	Rounded
Water	100%	\$	129,700	\$ 130,000
Sewer	0%	\$	-	\$ -
Trash	0%	\$	-	\$ -
Community	0%	\$	-	\$ -
Total	100%	\$	129,700	\$ 130,000

WATER ENTERPRISE Telemetry

Account Number:4240Budget Line Item:10

Account Description:

Costs for transmitting water consumption data from smart water meters to cloud server through Advanced Metering Infrastructure. Program costs only include half of annual costs. Remaining half is funded by Sewer Enterprise.

Changes for FY 2019 - 2020:

Project substantially complete by January 2019. Cost incurred in FY 2018 - 2019 are approximately half of what District can expect in future years.

Budget Backup				
Telemetry	Quantity	Rate	Total	Allocation
Monthly Data Costs	12	\$ 910	\$ 10,920	Water Only
Total			\$ 10,920	

Rounded To: \$ 11,000

			Actual Through 1/31/2019		Projected June 2019	Adopted FY 2019 - 2020		
Telemetry	\$	11,000	\$	1,602	\$	6,000	\$	11,000

Enterprise Allocation		Ca	lculated	Rounded
Water	100%	\$	10,920	\$ 11,000
Sewer	0%	\$	-	\$ -
Trash	0%	\$	-	\$ -
Community	0%	\$	-	\$ -
Total	100%	\$	10,920	\$ 11,000

SEWER ENTERPRISE Wastewater Transportation

Account Number:	4260
Budget Line Item:	11

Account Description:

Payments to the City of Oxnard to transport, treat and dispose of the District's sewage at the Oxnard Regional Wastewater Treatment Plant. The rate shown for each bill component is adjusted on January 1 of each year. The rate shown is an average of the two calendar year rates within the fiscal year.

Changes for FY 2019 - 2020:

Additional costs to treat stormwater from San Nicholas Diversion offset by Sewer Revenues.

Budget Backup

Wastewater Transportation	Quantity	Rate	Rate (Average)		Rate (Average)		Total	Allocation
Flow (mg)	332.76	\$	1,591	\$	529,421	Sewer Only		
BOD (lbs)	634.8	\$	180	\$	114,429	Sewer Only		
TSS (lbs)	610.44	\$	264	\$	161,260	Sewer Only		
O&M Share of Oxnard LS #27				\$	17,851	Sewer Only		
San Nicholas Diversion Treatment				\$	-	Sewer Only		
Total				\$	822,961			

Rounded To: \$ 830,000

			Actual Through 1/31/2019		Projected June 2019	Adopted FY 2019 - 2020		
Wastewater Transportation	\$	840,000	\$	215,341	\$ 823,022	\$	830,000	

Enterprise Allocation		Ca	alculated	Rounded
Water	0%	\$	-	\$ -
Sewer	100%	\$	822,961	\$ 830,000
Trash	0%	\$	-	\$ -
Community	0%	\$	-	\$ -
Total	100%	\$	822,961	\$ 830,000

SEWER ENTERPRISE

Sewer Repair & Maintenance

Account Number:	4265
Budget Line Item:	12

Account Description:

Costs for routine repairs to sewage collection system for both services and materials.

Changes for FY 2019 - 2020:

Transferred vehicle rehab costs to asset replacement fund. CCTV Project (CI 204) will include cleaning, therefore cleaning expenses have been reduced for FY 2019 - 2020.

Budget Backup

Sewer Repair & Maintenance	Total	Allocation
Safety Equipment & Apparatuses	\$ 17,020	Sewer Only
Nozzles	\$ 2,500	Sewer Only
Plugs	\$ 1,100	Sewer Only
Small generator	\$ 1,200	Sewer Only
Tools for trucks	\$ 4,000	Sewer Only
Stihl cut-off saw	\$ 1,000	Sewer Only
Manhole ring and covers	\$ 4,200	Sewer Only
Tablet	\$ -	Sewer Only
Saw Blades	\$ 500	Sewer Only
NASSCO Training	\$ 3,600	Sewer Only
CWEA Training	\$ 2,500	Sewer Only
3" Trash pump	\$ 2,000	Sewer Only
Manhole opening tools	\$ 600	Sewer Only
Wastewater Electrical and Instrumentation	\$ 5,000	Sewer Only
Emergency Repairs	\$ 20,500	Sewer Only
Gravity Line Cleaning	\$ 20,000	Sewer Only
Wetwell & Hot Spot Cleaning	\$ 28,000	Sewer Only
Total	\$ 113,720	

Rounded To: 114,000 \$

	Adopted		Actual Through		h Projected			Adopted
	FY 2018 - 2019		1/31/2019		June 2019		FY	2019 - 2020
Sewer Repair & Maintenance	\$	121,000	\$	59,574	\$	115,000	\$	114,000

Enterprise Allocation		Ca	lculated	Rounded
Water	0%	\$	-	\$ -
Sewer	100%	\$	93,720	\$ 114,000
Trash	0%	\$	-	\$ -
Community	0%	\$	-	\$ -
Total	100%	\$	93,720	\$ 114,000

SEWER ENTERPRISE Telemetry

Account Number:	4270
Budget Line Item:	13

Account Description:

Costs for communication systems within sewer lift stations, smart meter data transmission, and smart cover sattelite communication.

Changes for FY 2019 - 2020:

Elimination of broadband and cellular service contracts with AT&T and Frontier DSL. Elimination of Dial Alarm Service. Addition of XiO service costs, Smart Cover service costs, and Smart Meter Telemetry Costs.

Budget Backup				
Telemetry	Months	Rate	Total	Allocation
XiO SCADA Service	12	\$ 900	\$ 10,800	Sewer Only
Smart Cover Service	12	\$ 992	\$ 11,904	Sewer Only
Smart Meter Telemetry	12	\$ 910	\$ 10,920	Sewer Only
Overages			\$ 4,000	Sewer Only
Total			\$ 37,624	

Rounded To: \$ 38,000

Adopted
FY 2018 - 2019Actual Through
1/31/2019Projected
June 2019Adopted
FY 2019 - 2020Telemetry\$ 33,000\$ 5,703\$ 16,600\$ 38,000

Enterprise Allocation		Ca	lculated	Rounded
Water	0%	\$	-	\$ -
Sewer	100%	\$	37,624	\$ 38,000
Trash	0%	\$	-	\$ -
Community	0%	\$	-	\$ -
Total	100%	\$	37,624	\$ 38,000

SEWER ENTERPRISE

Power

Account Number:	4275
Budget Line Item:	14

Account Description:

Payments for electricity serving wastewater lift stations.

Changes for FY 2019 - 2020:

Anticipated 8% increase for electricity costs based on Regional Energy Alliance default plan of 100% Renewable Energy.

Budget Backup				
Power	Quantity	Rate	Total	Allocation
Monthly Electrical Costs	12	\$ 1,600	\$ 19,200	Sewer Only
Total			\$ 19,200	

Rounded To: \$ 20,000

	Adopted		Actual Through			Projected	Adopted	
	FY 2018 - 2019		1/31/2019			June 2019	FY 2019 - 2020	
Power	\$	18,000	\$	10,429	\$	17,000	\$	20,000

Enterprise Allocation		Ca	lculated	Rounded
Water	0%	\$	-	\$ -
Sewer	100%	\$	19,200	\$ 20,000
Trash	0%	\$	-	\$ -
Community	0%	\$	-	\$ -
Total	100%	\$	19,200	\$ 20,000

TRASH ENTERPRISE Contract Trash Services

Account Number:	4285
Budget Line Item:	15

Account Description:

Contract trash collection and recycling service payments to EJ Harrion & Sons pursuant to Trash and Disposal Agreement dated Jan. 9, 2018. Also provides for one community clean up event per year and HHW pickup.

Changes for FY 2019 - 2020:

Contractual increase of 3% planned for FY 2019-2020. Enterprise is currently underfunded. Reserve funds will be used to cover approximately \$28,000 operating deficit for FY 2019-2020. Rate parity will be addressed in future Prop 218 notice.

Budget Backup

Contract Trash Services	Quantity	Rate	Total	Allocation
Monthly Contract Costs	12	\$ 43,990	\$ 527,880	Solid Waste Only
Total			\$ 527,880	

Rounded To: \$ 528,000

	Adopted FY 2018 - 2019		tual Through 1/31/2019	Projected June 2019	Adopted FY 2019 - 2020	
Contract Trash Services	\$ 528,000	\$	258,248	\$ 516,000	\$	528,000

Enterprise Allocation		C	alculated	Rounded
Water	0%	\$	-	\$ -
Sewer	0%	\$	-	\$ -
Trash	100%	\$	527,880	\$ 528,000
Community	0%	\$	-	\$ -
Total	100%	\$	527,880	\$ 528,000

Gasoline

Account Number:	4310
Budget Line Item:	16

Account Description:

Gasoline purchases required to support the daily operation of the District's fleet of four vehicles and backhoe in support of the water, sewer, trash utilities and non-core utility community service programs.

Changes for FY 2019 - 2020:

No changes from previous fiscal year. Increased diesel costs for miscellaneous equipment.

Budget Backup

Gasoline	Total	Allocation		
Fuel Costs	\$ 15,000	Ops Time		
Total	\$ 15,000			

Rounded To: \$ 15,000

	Adopted		Actual Through			Projected	Adopted	
	FY 2018 - 2019		1/31/2019			June 2019	FY 2019 - 2020	
Gasoline	\$	15,000	\$	5,422	\$	10,000	\$	15,000

Enterprise Allocation		С	alculated	Rounded
Water	43%	\$	6,450	\$ 6,450
Sewer	41%	\$	6,150	\$ 6,150
Trash	14%	\$	2,100	\$ 2,100
Community	2%	\$	300	\$ 300
Total	100%	\$	15,000	\$ 15,000

Vehicle Maintenance

Account Number:	4320
Budget Line Item:	17

Account Description:

Vehicle maintenance expenses required to support the daily operation of the District's fleet of three vehicles in support of the water, sewer, trash utilities and non-core utility community service programs.

Changes for FY 2019 - 2020:

Additional funds are to extend life of vehicles beyond historical replacement schedule, while staff determines best available option for future fleet needs.

Budget Backup

Vehicle Maintenance	Total	Allocation
Vehicle Repair Costs	\$ 10,000	Ops Time
Total	\$ 10,000	

Rounded To: \$ 10,000

	Adopted FY 2018 - 2019		Actual Through 1/31/2019		Projected June 2019	Adopted FY 2019 - 2020	
Vehicle Maintenance	\$	10,000	\$	5,735	\$ 9,000	\$	10,000

Enterprise Allocation		С	alculated	Rounded
Water	43%	\$	4,300	\$ 4,300
Sewer	41%	\$	4,100	\$ 4,100
Trash	14%	\$	1,400	\$ 1,400
Community	2%	\$	200	\$ 200
Total	100%	\$	10,000	\$ 10,000

Building Security

Account Number:	4330
Budget Line Item:	18

Account Description:

Subscription, service, and maintenance costs related to building alarms and camera systems.

Changes for FY 2019 - 2020:

Durala	ackup

Building Security	Quantity	Rate	Total	Allocation
Bay Alarm Monthly Services	12	\$ 250	\$ 3,000	Equal Distribution
Total			\$ 3,000	

Rounded To: \$ 3,000

	pted 8 - 2019	Actual Through 1/31/2019					Adopted FY 2019 - 2020		
Building Security	\$ 1,600	\$	972	\$	2,000	\$	3,000		

Enterprise Allocation		Calculated	Rounded
Water	33%	\$ 990	\$ 990
Sewer	34%	\$ 1,020	\$ 1,020
Trash	33%	\$ 990	\$ 990
Community	0%	\$ -	\$ -
Total	100%	\$ 3,000	\$ 3,000

Building Maintenance

Account Number:	4340
Budget Line Item:	19

Account Description:

Maintenance and supply expenses incurred by planned and unplanned repairs and improvements to the District's buildings, small equipment, storage containers and areas.

Changes for FY 2019 - 2020:

Reduction in cabling and plumbing needs.

Budget Backup

Building Maintenance	Total		
Fire Extinguisher Recharge	\$ 650	Equal Distribution	
Electrical & Plumbing Repair	\$ 2,500	Equal Distribution	
Carpet Cleaning	\$ 1,200	Equal Distribution	
Fumigation	\$ 2,500	Equal Distribution	
Front Office Flooring	\$ 2,500	Equal Distribution	
Janitorial Service	\$ 2,500	Equal Distribution	
Total	\$ 11,850		

Rounded To: \$ 12,000

	Ado FY 2018	pted 3 - 2019	Actual Through 1/31/2019				Adopted FY 2019 - 2020	
Building Maintenance	\$	9,000	\$	2,797	\$	7,000	\$	12,000

Enterprise Allocation		Ca	lculated	Rounded
Water	33%	\$	3,911	\$ 3,960
Sewer	34%	\$	4,029	\$ 4,080
Trash	33%	\$	3,911	\$ 3,960
Community	0%	\$	-	\$ -
Total	100%	\$	11,850	\$ 12,000

GENERAL Signs & Banners

Account Number:	4350
Budget Line Item:	20

Account Description:

Annual maintenance and/or replacement of signs and banners used by the District to inform the beach community about building uses, utility services, special programs, and non-core community services, Community Clean Up Day.

Changes for FY 2019 - 2020:

Budget Backup

Signs & Banners	Total	Allocation
Signs & Banner Expense	\$ 1,500	Equal Distribution
Total	\$ 1,500	

Rounded To: \$ 1,500

	opted Actual Through Projected 18 - 2019 1/31/2019 June 2019				Adopted FY 2019 - 2020		
Signs & Banners	\$ 1,500	\$	969	\$	1,500	\$	1,500

Enterprise Allocation		Ca	lculated	Rounded
Water	33%	\$	495	\$ 495
Sewer	34%	\$	510	\$ 510
Trash	33%	\$	495	\$ 495
Community	0%	\$	-	\$ -
Total	100%	\$	1,500	\$ 1,500

COMMUNITY SERVICE Public Landscaping

Account Number:	4360
Budget Line Item:	21

Account Description:

Annual maintenance and/or repair of existing public landscape projects at the Wanda M. Pirkle Community Park and District Office.

Changes for FY 2019 - 2020:

Palm tree removal completed and eliminated for FY 2019-2020

Budget Backup

Public Landscaping	Total	Allocation
Pirkle Park Maintenance	\$ 1,500	Comm Svc Only
Auxiliary Yard Maintenance	\$ 1,200	Comm Svc Only
District Yard Maintenance	\$ 1,800	Comm Svc Only
Total	\$ 4,500	

Rounded To: \$ 4,500

	Adopted Actual Through FY 2018 - 2019 1/31/2019		Projected June 2019			Adopted FY 2019 - 2020		
Public Landscaping	\$	9,200	\$	2,526	\$	2,593	\$	4,500

Enterprise Allocation		Ca	lculated	Rounded
Water	0%	\$	-	\$ -
Sewer	0%	\$	-	\$ -
Trash	0%	\$	-	\$ -
Community	100%	\$	3,300	\$ 4,500
Total	100%	\$	3,300	\$ 4,500

Employee Workplace Safety

Account Number:	4370
Budget Line Item:	22

Account Description:

Safety supplies and equipment for District personnel (not associated with a specific Enterprise fund), including, but not limited to, steel toe boots for operations department, sun screen & gas protectors.

Changes for FY 2019 - 2020:

Budget Backup

Employee Workplace Safety	Total	Allocation		
Safety Equipment	\$ 5,000	Ops Time		
Total	\$ 5,000			

Rounded To: \$ 5,000

	Adopted Actual Through FY 2018 - 2019 1/31/2019				Adopted FY 2019 - 2020			
Employee Workplace Safety	\$	5,000	\$	800	\$	2,500	\$	5,000

Enterprise Allocation		Ca	lculated	Rounded
Water	43%	\$	2,150	\$ 2,150
Sewer	41%	\$	2,050	\$ 2,050
Trash	14%	\$	700	\$ 700
Community	2%	\$	100	\$ 100
Total	100%	\$	5,000	\$ 5,000

COMMUNITY SERVICE Emergency Preparedness

Account Number:	4380
Budget Line Item:	23

Account Description:

Expenditures required to support the planning, development, training and equipment of the Channel Islands Beach Community Services District Emergency Response Team (CIBERT) and coordinate the team's activities with the Ventura County Sheriff's Dept. Office.

Changes for FY 2019 - 2020:

Budget Backup

Emergency Preparedness	Total	Allocation
CERT Supplies	\$ 1,500	Comm Svc Only
Total	\$ 1,500	

Rounded To: \$ 1,500

	Adopted FY 2018 - 2019		Actual Through 1/31/2019		Projected June 2019	Adopted FY 2019 - 2020		
Emergency Preparedness	\$ 1,500	\$	750	\$	1,200	\$	1,500	

Enterprise Allocation		Ca	lculated	Rounded		
Water	0%	\$	-	\$	-	
Sewer	0%	\$	-	\$	-	
Trash	0%	\$	-	\$	-	
Community	100%	\$	1,500	\$	1,500	
Total	100%	\$	1,500	\$	1,500	

Regular Salaries

Account Number:	4400
Budget Line Item:	24

Account Description:

Regular wage and salary compensation payments for the District's 8 employees: General Manager, Operations Manager, Office Manager, 2 Customer Service Reps and 3 Water/Wastewater workers.

Changes for FY 2019 - 2020:

District enrolled in CalPERS in May 2018, with a one-time salary adjustment of 6.25%. Budget amount for FY 2019-2020 includes estimated COLA of 3%.

Budget Backup

Regular Salaries	Total	Allocation
Staff Salaries	\$ 673,000	Staff Time
Total	\$ 673,000	

Rounded To: \$ 673,000

	dopted)18 - 2019	Ac	tual Through 2/22/2019	Projected June 2019	Adopted 2019 - 2020
Regular Salaries	\$ 646,000	\$	431,634	\$ 654,000	\$ 673,000

Enterprise Allocation		Ca	alculated	Rounded
Water	39%	\$	262,470	\$ 262,470
Sewer	40%	\$	269,200	\$ 269,200
Trash	19%	\$	127,870	\$ 127,870
Community	2%	\$	13,460	\$ 13,460
Total	100%	\$	673,000	\$ 673,000

Payroll Taxes

Account Number:	4500
Budget Line Item:	25

Account Description:

Employer taxes on personnel and Board wages.

Changes for FY 2019 - 2020:

Puda	et Bac	

Payroll Taxes	Total	Allocation
Payroll Taxes	\$ 18,788	Staff Time
Total	\$ 18,788	

Rounded To: \$ 19,000

	opted 8 - 2019	tual Through 1/31/2019	Projected June 2019	F	Adopted Y 2019 - 2020
Payroll Taxes	\$ 19,000	\$ 8,856	\$ 16,000	\$	19,000

Enterprise Allocation		Ca	lculated	Rounded
Water	39%	\$	7,327	\$ 7,410
Sewer	40%	\$	7,515	\$ 7,600
Trash	19%	\$	3,570	\$ 3,610
Community	2%	\$	376	\$ 380
Total	100%	\$	18,788	\$ 19,000

Group Insurance

Account Number:	4525
Budget Line Item:	26

Account Description:

Medical Insurance provided by CaIPERS. Dental, Vision and Life Insurance provided by ACWA/JPIA.

Changes for FY 2019 - 2020:

D I (D I I	
Budget Backup	

Group Insurance	Ţ	otal	Allocation
Insurance Premiums	\$	119,000	Staff Time
Total	\$	119,000	

Rounded To: \$ 119,000

	_	dopted 018 - 2019	Actual Through 1/31/2019		Projected June 2019	Adopted FY 2019 - 2020	
Group Insurance	\$	119,000	\$	76,947	\$ 103,000	\$	119,000

Enterprise Allocation		Ca	alculated	Rounded
Water	39%	\$	46,410	\$ 46,410
Sewer	40%	\$	47,600	\$ 47,600
Trash	19%	\$	22,610	\$ 22,610
Community	2%	\$	2,380	\$ 2,380
Total	100%	\$	119,000	\$ 119,000

Retirement Benefits

Account Number:	4550
Budget Line Item:	27

Account Description:

Upon enrollment in CalPERS (May 5, 2018), 6.533% of employee wages go towards Employer share of CalPERS formula. The remaning 3.467% (of the total 10% contribution) are contributed toward employee 457 plans.

Changes for FY 2019 - 2020:

Budget Backup

Retirement Benefits	Total		
457 Deferred Compensation Employer Share	\$ 23,853	Staff Time	
CalPERS Employer Contribution	\$ 44,999	Staff Time	
Total	\$ 68,852		

Rounded To: \$ 68,900

	opted 8 - 2019	Actual Through 1/31/2019		Projected June 2019			Adopted FY 2019 - 2020	
Retirement Benefits	\$ 64,600	\$	27,120	\$	58,300	\$	68,900	

Enterprise Allocation		Ca	lculated	Rounded
Water	39%	\$	26,852	\$ 26,871
Sewer	40%	\$	27,541	\$ 27,560
Trash	19%	\$	13,082	\$ 13,091
Community	2%	\$	1,377	\$ 1,378
Total	100%	\$	68,852	\$ 68,900

Uniforms

Account Number:	4575
Budget Line Item:	28

Account Description:

Weekly uniform cleaning and laundry expenses for District staff uniforms and towel service.

Changes for FY 2019 - 2020:

Budget Backup		
Uniforms	Total	Allocation
Cleaning Costs	\$ 2,220	Ops Time
Uniform Replacement	\$ 1,600	Ops Time
Total	\$ 3,820	

Rounded To: \$ 3,900

	Adopted FY 2018 - 2019		Actual Through 1/31/2019		Projected June 2019		Adopted 2019 - 2020
Uniforms	\$	3,900	\$	2,626	\$	3,939	\$ 3,900

Enterprise Allocation		Ca	lculated	Rounded
Water	43%	\$	1,643	\$ 1,677
Sewer	41%	\$	1,566	\$ 1,599
Trash	14%	\$	535	\$ 546
Community	2%	\$	76	\$ 78
Total	100%	\$	3,820	\$ 3,900

Workers' Comp Insurance

Account Number:	4600
Budget Line Item:	29

Account Description:

Monthly payments to State Fund Compensation Insurance based on total wages for employees and Board Members.

Changes for FY 2019 - 2020:

Districr was notified of reductions to quarterly premium due to good record of no lost time accidents.

Budget Backup

Workers' Comp Insurance	Total		
Insurance Premium	\$ 13,000	Staff Time	
Total	\$ 13,000		

Rounded To: \$ 13,000

	_	Adopted A FY 2018 - 2019		Actual Through 1/31/2019		Projected June 2019	Adopted FY 2019 - 2020		
Workers' Comp Insurance	\$	14,000	\$	8,808	\$	17,600	\$	13,000	

Enterprise Allocation		Calculated			Rounded
Water	39%	\$	5,070	\$	5,070
Sewer	40%	\$	5,200	\$	5,200
Trash	19%	\$	2,470	\$	2,470
Community	2%	\$	260	\$	260
Total	100%	\$	13,000	\$	13,000

Employee Education

Account Number:	4650
Budget Line Item:	30

Account Description:

Expenses related to tuition reimbursement programs, general trainings, and conference registration.

Changes for FY 2019 - 2020:

Adjustment to MOU for tuition reimbursement for Represented Staff up to \$2,000 per year

Budget Backup

Employee Education		Allocation	
Represented Employee Tuition Reimbursement	\$	2,000	Staff Time
Management Tuition Reimbursement (Expires FY 2021)	\$	8,000	Staff Time
Trainings & Continuing Education	\$	4,000	Staff Time
Conference Registration	\$	4,000	Staff Time
Total	\$	18,000	

Rounded To: \$ 18,000

2

				Actual Through 1/31/2019		· · ·								F	Adopted Y 2019 - 2020
Employee Education	\$	17,500	\$	10,111	\$	17,500	\$	18,000							

Enterprise Allocation		Ca	lculated	Rounded
Water	39%	\$	7,020	\$ 7,020
Sewer	40%	\$	7,200	\$ 7,200
Trash	19%	\$	3,420	\$ 3,420
Community	2%	\$	360	\$ 360
Total	100%	\$	18,000	\$ 18,000

Regular Board Payments

Account Number:	5010
Budget Line Item:	31

Account Description:

Boardmember compensation for Regular Board Meetings

Changes for FY 2019 - 2020:

Budget Backup

Regular Board Payments	Total	Allocation		
Board Compensation	\$ 9,000	Staff Time		
Total	\$ 9,000			

Rounded To: \$ 9,000

	_	Adopted Actual Through FY 2018 - 2019 1/31/2019					Adopted FY 2019 - 2020		
Regular Board Payments	\$	7,650	\$	4,300	\$	8,600	\$	9,000	

Enterprise Allocation		Ca	alculated	Rounded
Water	39%	\$	3,510	\$ 3,510
Sewer	40%	\$	3,600	\$ 3,600
Trash	19%	\$	1,710	\$ 1,710
Community	2%	\$	180	\$ 180
Total	100%	\$	9,000	\$ 9,000

Special Board Meetings

Account Number:	5020
Budget Line Item:	32

Account Description:

Boardmember compensation for Special Board Meetings and Committee Meetings

Changes for FY 2019 - 2020:

Budget Backup

Special Board Meetings	Total	Allocation		
Board Compensation	\$ 2,350	Staff Time		
Total	\$ 2,350			

Rounded To: \$ 2,350

	Adopted FY 2018 - 2019		Actual Through 1/31/2019		Projected June 2019	Adopted FY 2019 - 2020		
Special Board Meetings	\$ 2,350	\$	800	\$	1,300	\$	2,350	

Enterprise Allocation		Calculated			Rounded
Water	39%	\$	917	\$	917
Sewer	40%	\$	940	\$	940
Trash	19%	\$	447	\$	447
Community	2%	\$	47	\$	47
Total	100%	\$	2,350	\$	2,350

Board/ Committee Expenses

Account Number:	5030
Budget Line Item:	33

Account Description:

Board/Committee Meeting Expenses including Hollywood Beach School rental, miscellaneous supplies, Annual Volunteer Luncheon. Includes donation for Veteran's Day Event at Hollywood Beach School.

Changes for FY 2019 - 2020:

Budget Backup

Board/ Committee Expenses	Total	Allocation		
Meeting Expenses	\$ 1,000	Staff Time		
Total	\$ 1,000			

Rounded To: \$ 1,000

	Adopted FY 2018 - 2019		Actual Through 1/31/2019		Projected June 2019		F١	Adopted 2019 - 2020
Board/ Committee Expenses	\$	1,500	\$	321	\$	1,500	\$	1,000

Enterprise Allocation		Ca	lculated	Rounded
Water	39%	\$	390	\$ 390
Sewer	40%	\$	400	\$ 400
Trash	19%	\$	190	\$ 190
Community	2%	\$	20	\$ 20
Total	100%	\$	1,000	\$ 1,000

Board Conferences & Seminars

Account Number:	5040
Budget Line Item:	34

Account Description:

Registration for attendance at conferences including ACWA, CSDA, and various Mangement seminars.

Changes for FY 2019 - 2020:

Budget Backup

Board Conferences & Seminars	Total	Allocation
Registration Costs	\$ 5,000	Staff Time
Total	\$ 5,000	

Rounded To: \$ 5,000

	Adopted FY 2018 - 2019		Actual Through 1/31/2019		Projected June 2019	Adopted FY 2019 - 2020		
Board Conferences & Seminars	\$	6,000	\$	253	\$ 1,000	\$	5,000	

Enterprise Allocation		Ca	alculated	Rounded
Water	39%	\$	1,950	\$ 1,950
Sewer	40%	\$	2,000	\$ 2,000
Trash	19%	\$	950	\$ 950
Community	2%	\$	100	\$ 100
Total	100%	\$	5,000	\$ 5,000

GENERAL Travel & Lodging

Account Number:	5050
Budget Line Item:	35

Account Description:

Employee and Boardmember travel for education and seminars, including reimbursement for mileage and meals.

Changes for FY 2019 - 2020:

Backup	

Travel & Lodging	Total	Allocation		
Travel Expenses	\$ 8,500	Staff Time		
Total	\$ 8,500			

Rounded To: \$ 8,500

	Adopted FY 2018 - 2019		•			Projected June 2019	Adopted FY 2019 - 2020		
Travel & Lodging	\$	8,500	\$	5,705	\$	8,500	\$	8,500	

Enterprise Allocation		Calculated			Rounded
Water	39%	\$	3,315	\$	3,315
Sewer	40%	\$	3,400	\$	3,400
Trash	19%	\$	1,615	\$	1,615
Community	2%	\$	170	\$	170
Total	100%	\$	8,500	\$	8,500

District Dues & Memberships

Account Number:	5100
Budget Line Item:	36

Account Description:

Annual payments for the District's membership in organizations.

Changes for FY 2019 - 2020:

Budget Backup

District Dues & Memberships	Total	Allocation
Association of Calfiornia Water Agencies (ACWA)	\$ 11,000	Ops Time
Channel Counties Water Utilities Assoc (CCWUA)	\$ 100	Water Only
American Water Works Assocation (AWWA)	\$ 475	Water Only
Ventura County Special Districts Association (VCSDA)	\$ 150	Water Only
LAFCO (District mandated share of LAFCO expense)	\$ 3,000	Equal Distribution
California Water Efficiency Partnership	\$ 1,350	Water Only
Association of Water Agencies (AWA)	\$ 300	Water Only
California Special District Assocociation (CSDA)	\$ 3,800	Equal Distribution
California Association of Sanitation Agencies (CASA)	\$ 1,700	Sewer Only
Total	\$ 21,875	

Rounded To: \$ 22,000

	Adopted		Actual Through			Projected	Adopted		
	FY 2018 - 2019		1/31/2019			June 2019	FY 2019 - 2020		
District Dues & Memberships	\$	20,000	\$	18,037	\$	21,000	\$	22,000	

Enterprise Allocation		Ca	lculated	Rounded
Water	43%	\$	9,349	\$ 9,402
Sewer	39%	\$	8,522	\$ 8,571
Trash	17%	\$	3,784	\$ 3,806
Community	1%	\$	220	\$ 221
Total	100%	\$	21,875	\$ 22,000

GENERAL Office Supplies

Account Number:	5210
Budget Line Item:	37

Account Description:

Office supplies for office and operations including, but not limited to: Printer & fax cartridges, copy paper, checks, printers, monitors, office furniture, etc.

Changes for FY 2019 - 2020:

Budget Backup

Office Supplies	Total	Allocation
Supplies	\$ 7,500	Equal Distribution
Total	\$ 7,500	

Rounded To: \$ 7,500

	Adopted		Actual Through			Projected	Adopted		
	FY 2018 - 2019		1/31/2019			June 2019	FY 2019 - 2020		
Office Supplies	\$	7,150	\$	5,373	\$	7,150	\$	7,500	

Enterprise Allocation		Ca	lculated	Rounded
Water	33%	\$	2,475	\$ 2,475
Sewer	34%	\$	2,550	\$ 2,550
Trash	33%	\$	2,475	\$ 2,475
Community	0%	\$	-	\$ -
Total	100%	\$	7,500	\$ 7,500

GENERAL On-Line Bill Paying

Account Number:	5215
Budget Line Item:	38

Account Description:

Electronic Billing Software & Support. District is charged on a per-transaction basis from vendor. Costs increase based on vendor rate and adoption by District customers.

Changes for FY 2019 - 2020:

As part of new billing system, District has changed payment processors.

Budget Backup

On-Line Bill Paying	Total	Allocation
CUSI / Vanco / IVR	\$ 6,750	Revenue Basis
Total	\$ 6,750	

Rounded To: \$ 7,000

	Adopted		Actual Through			Projected	Adopted		
	FY 2018 - 2019		1/31/2019			June 2019	FY 2019 - 2020		
On-Line Bill Paying	\$	7,000	\$	3,528	\$	6,000	\$	7,000	

Enterprise Allocation		C	alculated	Rounded
Water	41%	\$	2,768	\$ 2,870
Sewer	44%	\$	2,970	\$ 3,080
Trash	15%	\$	1,013	\$ 1,050
Community	0%	\$	-	\$ -
Total	100%	\$	6,750	\$ 7,000

Communications

Account Number:	5220
Budget Line Item:	39

Account Description:

Communications services, District website, and advertising.

Changes for FY 2019 - 2020:

Added Hughenet Sattelite subscription as backup to primary cable internet connection.

Budget Backup

Communications	Total	Allocation
Frontier	\$ 720	Equal Distribution
Spectrum TV	\$ 600	Equal Distribution
Hughesnet Sattelite	\$ 600	Equal Distribution
Spectrum Internet	\$ 2,500	Equal Distribution
AT&T	\$ 7,680	Equal Distribution
Streamline	\$ 2,400	Equal Distribution
Miscellaneous	\$ 1,000	Equal Distribution
Total	\$ 15,500	

Rounded To: \$ 16,000

3

	Adopted		Actual Through		Projected			Adopted		
	FY 2018 - 2019		1/31/2019		June 2019			FY 2019 - 2020		
Communications	\$	13,500	\$	9,752	\$	15,500	\$	16,000		

Enterprise Allocation		Ca	lculated	Rounded
Water	33%	\$	5,115	\$ 5,280
Sewer	34%	\$	5,270	\$ 5,440
Trash	33%	\$	5,115	\$ 5,280
Community	0%	\$	-	\$ -
Total	100%	\$	15,500	\$ 16,000

Printing & Publications

Account Number:	5230
Budget Line Item:	40

Account Description:

Printing and binding expenses for envelopes, letterhead, business cards, billing statements and related envelopes.

Changes for FY 2019 - 2020:

Budget Backup

Printing & Publications	Total	Allocation
Printing Expenses	\$ 6,000	Equal Distribution
Total	\$ 6,000	

Rounded To: \$ 6,000

	Adopted		Actual Through			Projected	Adopted		
	FY 2018 - 2019		1/31/2019			June 2019	FY 2019 - 2020		
Printing & Publications	\$	6,000	\$	3,002	\$	6,000	\$	6,000	

Enterprise Allocation		Ca	lculated	Rounded
Water	33%	\$	1,980	\$ 1,980
Sewer	34%	\$	2,040	\$ 2,040
Trash	33%	\$	1,980	\$ 1,980
Community	0%	\$	-	\$ -
Total	100%	\$	6,000	\$ 6,000

GENERAL Postage & Shipping

Account Number:	5240
Budget Line Item:	41

Account Description:

Mailing costs for billing statements sent via metered postage and miscellaneous shipping via FedEx and UPS.

Changes for FY 2019 - 2020:

Budget Backup

Postage & Shipping	Total	Allocation
Postage Expenses	\$ 15,000	Equal Distribution
Total	\$ 15,000	

Rounded To: \$ 15,000

	Adopted		Actual Through			Projected	Adopted		
	FY 2018 - 2019		1/31/2019			June 2019	FY 2019 - 2020		
Postage & Shipping	\$	15,000	\$	16,000	\$	16,000	\$	15,000	

Enterprise Allocation		Ca	alculated	Rounded
Water	33%	\$	4,950	\$ 4,950
Sewer	34%	\$	5,100	\$ 5,100
Trash	33%	\$	4,950	\$ 4,950
Community	0%	\$	-	\$ -
Total	100%	\$	15,000	\$ 15,000

Miscellaneous Office Expense

Account Number:	5250
Budget Line Item:	42

Account Description:

Postage machine, payroll, and check courier costs. Also includes miscellaneous office supplies, kitchen & restroom supplies, newspaper subscriptions, employee recognition, luncheons and other miscellaneous expenses.

Changes for FY 2019 - 2020:

Budget Backup

Miscellaneous Office Expense	Total		
Courier Service	\$ 2,676	Revenue Basis	
Postage machine rental	\$ 2,040	Revenue Basis	
Payroll Service	\$ 2,400	Staff Time	
Miscellaneous Office	\$ 6,000	Revenue Basis	
Total	\$ 13,116		

Rounded To: \$ 13,200

	Adopted		Actual Through			Projected	Adopted		
	FY 2018 - 2019		1/31/2019			June 2019	FY 2019 - 2020		
Miscellaneous Office Expense	\$	12,000	\$	9,433	\$	14,000	\$	13,200	

Enterprise Allocation		C	alculated	Rounded
Water	41%	\$	5,330	\$ 5,364
Sewer	43%	\$	5,675	\$ 5,711
Trash	16%	\$	2,063	\$ 2,077
Community	0%	\$	48	\$ 48
Total	100%	\$	13,116	\$ 13,200

Office Utilities

Account Number:	5260
Budget Line Item:	43

Account Description:

Utility charges for District office.

Changes for FY 2019 - 2020:

Enrollment in Regional Energy Alliance will increase electricity rates by up to 10%.

Budget Backup

Office Utilities	Total	Allocation
Utilities	\$ 3,800	Equal Distribution
Total	\$ 3,800	

Rounded To: \$ 3,800

	Adopted		Actual Through			Projected	Adopted		
	FY 2018 - 2019		1/31/2019			June 2019	FY 2019 - 2020		
Office Utilities	\$	3,500	\$	1,480	\$	2,900	\$	3,800	

Enterprise Allocation		Ca	lculated	Rounded
Water	33%	\$	1,254	\$ 1,254
Sewer	34%	\$	1,292	\$ 1,292
Trash	33%	\$	1,254	\$ 1,254
Community	0%	\$	-	\$ -
Total	100%	\$	3,800	\$ 3,800

Office Equipment Maintenance

Account Number:	5290
Budget Line Item:	44

Account Description:

Annual and monthly maintenance contract charges, service and miscellaneous parts and unanticipated repairs for equipment not covered by a contract.

Changes for FY 2019 - 2020:

Elimination of Radix Handheld maintenance (\$2,700) due to Smart Meter project.

Budget Backup

Office Equipment Maintenance	Total	Allocation
Image Source Lease	\$ 720	Equal Distribution
Xerox Lease	\$ 3,500	Equal Distribution
Small Printer Maintenance	\$ 850	Equal Distribution
Folding Machine Maintenance	\$ 2,100	Equal Distribution
Total	\$ 7,170	

Rounded To: \$ 8,000

	Adopted		Actual Through			Projected	Adopted		
	FY 2018 - 2019		1/31/2019			June 2019	FY 2019 - 2020		
Office Equipment Maintenance	\$	10,000	\$	5,730	\$	9,000	\$	8,000	

Enterprise Allocation		Ca	alculated	Rounded
Water	33%	\$	2,086	\$ 2,640
Sewer	34%	\$	2,149	\$ 2,720
Trash	33%	\$	2,086	\$ 2,640
Community	0%	\$	-	\$ -
Total	100%	\$	6,320	\$ 8,000

GENERAL Asset Replacement

Account Number:	5295
Budget Line Item:	45

Account Description:

Asset replacement for large equipment with pre-determined lifespan for District use. Funds are allocated via the Operating Budget every year and disbursed per the Asset Replacement schedule.

Changes for FY 2019 - 2020:

Added backup generator. Included 2% per year escalator, multiplied by the lifespan of the asset.

Budget Backup

Asset	Unit Cost	Futu	ire Value	Quantity	Lifespan (Yrs.)	Total	Allocation
Computers	\$ 2,000	\$	2,208	9	5	\$ 3,975	Equal Distribution
Fleet	\$ 40,000	\$	46,866	5	8	\$ 29,291	Equal Distribution
Backup Generator	\$ 55,000	\$	74,023	1	15	\$ 4,935	Rev. Water/Sewer
Backhoe	\$ 70,000	\$	85,330	1	10	\$ 8,533	Rev. Water/Sewer
Copier	\$ 10,000	\$	11,717	1	8	\$ 1,465	Equal Distribution
Total						\$ 48,199	

Rounded To:

49,000

\$

	Adopted		Actual Through		Projected		Adopted	
	FY 2018 - 2019		1/31/2019		June 2019		FY 2019 - 2020	
Asset Replacement	\$	35,000	\$	2,137	\$	35,000	\$	49,000

Enterprise Allocation		Ca	lculated	Rounded
Water	36%	\$	15,600	\$ 17,668
Sewer	37%	\$	16,203	\$ 18,351
Trash	26%	\$	11,461	\$ 12,981
Community	0%	\$	-	\$ -
Total	100%	\$	43,264	\$ 49,000

Insurance

Account Number:	5400
Budget Line Item:	46

Account Description:

Property and general liability insurance through Association of California Water Agencies/Joint Powers Insurance Authority (ACWA/JPIA).

Changes for FY 2019 - 2020:

Additional coverage for Flood Insurance.

Budget Backup

Insurance	Total	Allocation
General Liability	\$ 32,100	Revenue Basis
Additional Flood Coverage	\$ 6,000	Revenue Basis
Fidelity Bond Coverage	\$ 900	Revenue Basis
Total	\$ 39,000	

Rounded To: \$ 39,000

3

	opted 18 - 2019	Actual Through 1/31/2019		Projected June 2019	Adopted FY 2019 - 2020	
Insurance	\$ 39,000	\$	25,653	\$ 39,000	\$	39,000

Enterprise Allocation		Ca	lculated	Rounded
Water	41%	\$	15,990	\$ 15,990
Sewer	44%	\$	17,160	\$ 17,160
Trash	15%	\$	5,850	\$ 5,850
Community	0%	\$	-	\$ -
Total	100%	\$	39,000	\$ 39,000

Legal Services

Account Number:	5510
Budget Line Item:	47

Account Description:

Professional legal services for District Counsel and Special Counsel.

Changes for FY 2019 - 2020:

Special Counsel now co-representing PHWA. Work will still need to be done solely on behalf of District.

Budget Backup		
Legal Services	Total	Allocation
A to Z Law - District Counsel	\$ 40,000	Revenue Basis
Hollister & Brace - Special Counsel	\$ 20,000	Water Only
Total	\$ 60,000	

Rounded To: \$ 60,000

	opted 18 - 2019	tual Through 1/31/2019	Projected June 2019		Adopted (2019 - 2020
Legal Services	\$ 55,000	\$ 51,625	\$ 65,000	\$	60,000

Enterprise Allocation		С	alculated	Rounded
Water	61%	\$	36,400	\$ 36,400
Sewer	29%	\$	17,600	\$ 17,600
Trash	10%	\$	6,000	\$ 6,000
Community	0%	\$	-	\$ -
Total	100%	\$	60,000	\$ 60,000

Accounting Services

Account Number:	5520
Budget Line Item:	48

Account Description:

Accounting services including staff training and support, budget preparation, audit preparation and review, bond issues, LGFA preparation, 1099's, refinancing, contract analysis, maintain fixed asset records, etc.

Changes for FY 2019 - 2020:

Budget Backup

Accounting Services	Total	Allocation
Soares, Sandall, Bernacchi & Petrovich, LLP	\$ 31,000	Revenue Basis
Annual Audit	\$ 16,500	Revenue Basis
Total	\$ 47,500	

Rounded To: \$ 48,000

 Adopted FY 2018 - 2019
 Actual Through 1/31/2019
 Projected June 2019
 Adopted FY 2019 - 2020

 Accounting Services
 \$ 50,000
 \$ 31,000
 \$ 45,000
 \$ 48,000

Enterprise Allocation		Ca	alculated	Rounded
Water	41%	\$	19,475	\$ 19,680
Sewer	44%	\$	20,900	\$ 21,120
Trash	15%	\$	7,125	\$ 7,200
Community	0%	\$	-	\$ -
Total	100%	\$	47,500	\$ 48,000

Computer Services & Subscriptions

Account Number:	5530
Budget Line Item:	49

Account Description:

Professional IT-related services and software subscriptions.

Changes for FY 2019 - 2020:

Budget Backup

Computer Services & Subscriptions	Total	Allocation
CUSI	\$ 6,000	Revenue Basis
Antivirus & Web Security	\$ 1,000	Revenue Basis
Adobe	\$ 1,000	Revenue Basis
Microsoft	\$ 5,000	Revenue Basis
IT Services and Consulting	\$ 6,000	Revenue Basis
Total	\$ 19,000	

Rounded To: \$ 19,000

	opted 8 - 2019	Actual Through 1/31/2019		.			Adopted FY 2019 - 2020		
Computer Services & Subscriptions	\$ 18,000	\$	10,401	\$	17,000	\$	19,000		

Enterprise Allocation		Calculated			Rounded
Water	41%	\$	2,460	\$	7,790
Sewer	44%	\$	2,640	\$	8,360
Trash	15%	\$	900	\$	2,850
Community	0%	\$	-	\$	-
Total	100%	\$	6,000	\$	19,000

Engineering Services

Account Number:	5540
Budget Line Item:	50

Account Description:

Professional Engineering Consulting Services not associated with an identified project in the Capital Improvement Program Budget.

Changes for FY 2019 - 2020:

Budget Backup

Engineering Services	Total	Allocation
Gannett Fleming On-Call Services	\$ 40,000	Revenue Basis
Standards Book Design	\$ 20,000	Revenue Basis
Total	\$ 60,000	

Rounded To: \$ 60,000

	opted 18 - 2019	Actual Through 1/31/2019		· · · ·			Adopted FY 2019 - 2020		
Engineering Services	\$ 60,000	\$	32,690	\$	55,000	\$	60,000		

Enterprise Allocation		C	alculated	Rounded
Water	41%	\$	24,600	\$ 24,600
Sewer	44%	\$	26,400	\$ 26,400
Trash	15%	\$	9,000	\$ 9,000
Community	0%	\$	-	\$ -
Total	100%	\$	60,000	\$ 60,000

Bank & Trustee Fees

Changes for FY 2019 - 2020:

Budget Backup

Bank & Trustee Fees	Total	Allocation
Expenses	\$ 4,000	Revenue Basis
Total	\$ 4,000	

Rounded To: \$ 4,000

	opted 8 - 2019	Actual Through 1/31/2019					Adopted FY 2019 - 2020		
Bank & Trustee Fees	\$ 4,000	\$	2,500	\$	4,000	\$	4,000		

Enterprise Allocation		Ca	lculated	Rounded
Water	41%	\$	1,640	\$ 1,640
Sewer	44%	\$	1,760	\$ 1,760
Trash	15%	\$	600	\$ 600
Community	0%	\$	-	\$ -
Total	100%	\$	4,000	\$ 4,000

GENERAL Other Professional Services

Account Number:	5565
Budget Line Item:	52

Account Description:

Professional services, including, but not limited to: framing, large format scanning, specialty printing, shredding, appraisals, various studies as needed and consultants.

Changes for FY 2019 - 2020:

Reduction due to no foreseeable studies being performed, that are not associated with programmed Capital Projects.

Budget Backup

Other Professional Services	Total	Allocation		
Expenses	\$ 10,000	Revenue Basis		
Total	\$ 10,000			

Rounded To: \$ 10,000

	Adopted		Actual Through		Projected		Adopted	
	FY 2018 - 2019		1/31/2019		June 2019		FY 2019 - 2020	
Other Professional Services	\$	10,000	\$	3,718	\$	8,000	\$	10,000

Enterprise Allocation		(Calculated	Rounded
Water	41%	\$	4,100	\$ 4,100
Sewer	44%	\$	4,400	\$ 4,400
Trash	15%	\$	1,500	\$ 1,500
Community	0%	\$	-	\$ -
Total	100%	\$	10,000	\$ 10,000

Legal Notices Publication

Account Number:	5600
Budget Line Item:	53

Account Description:

Expenses incurred by public legal notices as required by State Law.

Changes for FY 2019 - 2020:

Program is higher in election years and lower in non-election years.

Budget Backup

Legal Notices Publication	Total	Allocation
Public Notices	\$ 1,500	Equal Distribution
Board Elections	\$ -	Equal Distribution
Ordinances and Notifications	\$ 1,000	Equal Distribution
Total	\$ 2,500	

Rounded To: \$ 3,000

3

	Adopted		Actual Through		Projected			Adopted		
	FY 2018 - 2019		1/31/2019		June 2019			FY 2019 - 2020		
Legal Notices Publication	\$	5,000	\$	90	\$	1,000	\$	3,000		

Enterprise Allocation		С	alculated	Rounded
Water	33%	\$	495	\$ 990
Sewer	34%	\$	510	\$ 1,020
Trash	33%	\$	495	\$ 990
Community	0%	\$	-	\$ -
Total	100%	\$	1,500	\$ 3,000

Public Information & Outreach

Account Number:	5650
Budget Line Item:	54

Account Description:

Customer Outreach and Public Information Costs

Changes for FY 2019 - 2020:

Records Management project was put on hold during FY 2018 - 2019 and will be resumed during FY 2019 - 2020

Budget Backup

Public Information & Outreach	Total		
Website Domain Fee	\$	180	Equal Distribution
Additional Mailer	\$	1,400	Equal Distribution
Graphic Design Services for Outreach Materials	\$	3,000	Equal Distribution
Social Media Ad Buys	\$	800	Equal Distribution
Laserfiche Subscription	\$	4,000	Equal Distribution
Miscellaneous Records Management	\$	2,500	Equal Distribution
General Notification Costs	\$	1,600	Equal Distribution
Total	\$	13,480	

Rounded To: \$ 14,000

	Adopted		Actual Through		Projected		Adopted	
	FY 2018 - 2019		1/31/2019		June 2019		FY 2019 - 2020	
Public Information & Outreach	\$	16,000	\$	740	\$	5,000	\$	14,000

Enterprise Allocation		Cal	culated	Rounded		
Water	33%	\$	59	\$	4,620	
Sewer	34%	\$	61	\$	4,760	
Trash	33%	\$	59	\$	4,620	
Community	0%	\$	-	\$	-	
Total	100%	\$	180	\$	14,000	

NON-RATE REVENUE Interest Earnings

Account Number:	6100
Budget Line Item:	55

Account Description:

Interest income from fund balances held with County Fund. Earnings are allocated at the end of the fiscal year based on interest earned by each Enterprise.

Changes for FY 2019 - 2020:

Income based on market performance.

Budget Backup

Interest Earnings	Total	Allocation
Interest Earnings	\$ 38,000	Interest Earnings
Total	\$ 38,000	

Rounded To: \$ 38,000

	opted 18 - 2019	Actual Through 3/31/2019		· · · · · · · · · · · · · · · · · · ·			Adopted FY 2019 - 2020		
Interest Earnings	\$ 38,000	\$	27,656	\$	35,000	\$	38,000		

Enterprise Allocation		Ca	lculated	Rounded
Water	35%	\$	13,300	\$ 13,300
Sewer	55%	\$	20,900	\$ 20,900
Trash	10%	\$	3,800	\$ 3,800
Community	0%	\$	-	\$ -
Total	100%	\$	38,000	\$ 38,000

NON-RATE REVENUE Penalty Revenue

Account Number:	6200
Budget Line Item:	56

Account Description:

Revenue generated from late and delinquent payments.

Changes for FY 2019 - 2020:

Majority of penalty revenue is used to offset Community Service activity costs. A portion of penalty revenue is allocated to each enterprise to cover costs of payment collection.

Budget Backup

Total	Allocation			
\$ 25,000	Custom 3			
\$ 25,000				
\$ \$	\$ 25,000			

Rounded To: \$ 25,000

	opted 18 - 2019	Actual Through 1/31/2019		· · ·			Adopted FY 2019 - 2020		
Penalty Revenue	\$ 36,000	\$	18,138	\$	25,000	\$	25,000		

Enterprise Allocation		Ca	lculated	Rounded
Water	10%	\$	2,500	\$ 2,500
Sewer	10%	\$	2,500	\$ 2,500
Trash	10%	\$	2,500	\$ 2,500
Community	70%	\$	17,500	\$ 17,500
Total	100%	\$	25,000	\$ 25,000

NON-RATE REVENUE Secured & Unsecured Taxes

Account Number: 6320 Budget Line Item: 57

Account Description:

District's portion of 1% Ad Valorem Property Tax collected from properties within District's service area. Funds are held by County of Ventura.

Changes for FY 2019 - 2020:

Budget Backup

Secured & Unsecured Taxes	Total	Allocation			
Tax Income	\$ 66,000	Comm Svc Only			
Total	\$ 66,000				

Rounded To: \$ 66,000

	opted 18 - 2019	Actual Through 1/31/2019		č			Adopted 2019 - 2020
Secured & Unsecured Taxes	\$ 65,000	\$	43,596	\$	65,000	\$	66,000

Enterprise Allocation		Ca	lculated	Rounded
Water	0%	\$	-	\$ -
Sewer	0%	\$	-	\$ -
Trash	0%	\$	-	\$ -
Community	100%	\$	66,000	\$ 66,000
Total	100%	\$	66,000	\$ 66,000

DEBT SERVICE 2012 Water Revenue Bonds

Account Number:	2805
Budget Line Item:	58

Account Description:

Annual debt service for 2012 Water Revenue Bonds, initially issued for District's capacity share in PHWA. Debt service set to retire in FY 2021 - 2022. Payments are based on a predetermined debt schedule for the life of the bond.

Changes for FY 2019 - 2020:

Budget Backup

2012 Water Revenue Bonds	Total	Allocation		
Certificate of Participation	\$ 312,753	Water Only		
Total	\$ 312,753			

Rounded To: \$ 313,000

	dopted 018 - 2019	Actual Through 1/31/2019		. .		Adopted FY 2019 - 20	
2012 Water Revenue Bonds	\$ 313,000	\$	312,834	\$	312,834	\$	313,000

Enterprise Allocation		C	alculated	Rounded
Water	100%	\$	312,753	\$ 313,000
Sewer	0%	\$	-	\$ -
Trash	0%	\$	-	\$ -
Community	0%	\$	-	\$
Total	100%	\$	312,753	\$ 313,000

DEBT SERVICE 2016 Sewer Refunding Bonds

Account Number:	2855
Budget Line Item:	59

Account Description:

Annual debt service for 2016 Sewer Bonds. Payments are based on a predetermined debt schedule for the life of the bond until 2032. Bonds initially issued for rehabilitation of sewer forcemain along Victoria and Channel Islands Boulevard.

Changes for FY 2019 - 2020:

Budget Backup

2016 Sewer Refunding Bonds	Total	Allocation		
Debt Service	\$ 190,481	Sewer Only		
Total	\$ 190,481			

Rounded To: \$ 191,000

	dopted 018 - 2019	Actual Through 1/31/2019					Adopted 2019 - 2020
2016 Sewer Refunding Bonds	\$ 191,000	\$	146,290	\$	186,991	\$	191,000

Enterprise Allocation		Ca	alculated	Rounded
Water	0%	\$	-	\$ -
Sewer	100%	\$	190,481	\$ 191,000
Trash	0%	\$	-	\$ -
Community	0%	\$	-	\$ -
Total	100%	\$	190,481	\$ 191,000

DEBT SERVICE

CSDA Loan - Smart Meter Project

Account Number:	2855
Budget Line Item:	60

Account Description:

Annual debt service for Smart Meter Project loan through CSDA Financing Corp. Total loan amount of \$700,000 is set at a 10-year term beginning in FY 2020 and expiring in FY 2029 at an interest rate of 3.4%.

Changes for FY 2019 - 2020:

New for FY 2019 - 2020.

Budget Backup

CSDA Loan - Smart Meter Project	Total	Allocation
Debt Service	\$ 84,807	Rev. Water/Sewer
Total	\$ 84,807	

Rounded To: \$ 85,000

	Adopt FY 2018		Actual Th 1/31/20		ojected ne 2019	Adopted 2019 - 2020
CSDA Loan - Smart Meter Project	\$	-	\$	-	\$ -	\$ 85,000

Enterprise Allocation		Ca	lculated	Rounded
Water	49%	\$	41,131	\$ 41,225
Sewer	52%	\$	43,676	\$ 43,775
Trash	0%	\$	-	\$ -
Community	0%	\$	-	\$ -
Total	100%	\$	84,807	\$ 85,000

OTHER

Allocation of Community Service

Account Number:N/ABudget Line Item:61

Account Description:

Funds required from each Enterprise to fund Community Service activities.

Changes for FY 2019 - 2020:

Budget Backup

Allocation of Community Service	Total	Allocation
Required Allocation	\$ 50,000	Rev. Water/Sewer
Total	\$ 50,000	

Rounded To: \$ 50,000

	Adopted		Actual Through		Projected		Adopted	
	FY 2018 - 2019		9 1/31/2019		June 2019		FY 2019 - 2020	
Allocation of Community Service	\$	50,000	\$	-	\$	-	\$	50,000

Enterprise Allocation		Calculated			Rounded
Water	49%	\$	24,250	\$	24,250
Sewer	52%	\$	25,750	\$	25,750
Trash	0%	\$	-	\$	-
Community	0%	\$	-	\$	-
Total	100%	\$	50,000	\$	50,000

FY 2019 - 2020 CAPITAL IMPROVEMENT PROGRAM

Line	Project No	. Capital Project	Water	Sewer	Expended	Carryover	FY 2020	FY 2021	FY 2022	FY 2023	FY 2024	5-Year Total
1	CI 101	Monitoring of Water Lines in Easements	100%			\$20,000	\$0	\$40,000	\$0	\$0	\$0	\$60,000
2	CI 102	AMI Installation on Well	100%			\$10,000	\$0	\$0	\$0	\$0	\$0	\$10,000
3	CI 103	PHWA Improvements	100%				\$120,000	\$200,000	\$150,000	\$40,000	\$40,000	\$550,000
4	CI 201	I&I Reduction - Main & Manhole Improvements		100%			\$75,000	\$420,000	\$0	\$50,000	\$200,000	\$745,000
5	CI 202	Sewer Lift Station and Pump Station Rehabilitation		100%			\$60,000	\$320,000	\$100,000	\$270,000	\$0	\$750,000
7	CI 205	Hydrogen Sulfide Reduction		100%			\$0	\$100,000	\$0	\$0	\$0	\$100,000
8	CI 206	Oxnard Wastewater Plant Improvements		100%			\$0	\$200,000	\$200,000	\$300,000	\$600,000	\$1,300,000
9	CI 208	Wastewater Flow Meter Insallation		100%	\$19,000	\$16,000	\$40,000	\$10,000	\$0	\$0	\$0	\$85,000
10	CI 402	Yard and Building Improvements	50%	50%	\$28,000	\$22,000	\$125,000	\$925,000	\$0	\$0	\$0	\$1,100,000
11	CI 501	Air Compressor	50%	50%			\$12,000	\$0	\$0	\$0	\$0	\$12,000
12	CI 502	Changeable Message Sign	50%	50%			\$15,000	\$0	\$0	\$0	\$0	\$15,000
13	CI 503	Crane Truck	50%	50%			\$90,000	\$0	\$0	\$0	\$0	\$90,000
14	MI 104	Water Emergency Response Plan	100%				\$12,000	\$0	\$0	\$0	\$0	\$12,000
15	MI 204	CCTV Video Inspection Program		100%			\$0	\$0	\$0	\$0	\$85,000	\$85,000
16	MI 209	Sewer System Management Plan		100%			\$12,000	\$0	\$0	\$0	\$0	\$12,000
17	MI 404	Water & Sewer Rate Study	50%	50%			\$20,000	\$25,000	\$0	\$0	\$0	\$45,000
		Water			\$14,000	\$41,000	\$263,000	\$715,000	\$150,000	\$40,000	\$40,000	\$1,208,000
		Sewer			\$33,000	\$27,000	\$318,000	\$1,525,000	\$300,000	\$620,000	\$885,000	\$3,648,000
		Trash			\$0	\$0	\$0	\$0	\$0	\$0	\$0	\$0
		Total			\$47,000	\$68,000	\$581,000	\$2,240,000	\$450,000	\$660,000	\$925,000	\$4,856,000

Water Enterprise	FY 2020
Beginning Capital Reserve Balance	\$2,840,344
Contributions for FY 2019 - 2020:	\$273,500
Planned Capital Expenditures	-\$263,000
Ending Capital Reserve Balance	\$2,850,844
Minimum Capital Reserve Balance	\$828,000

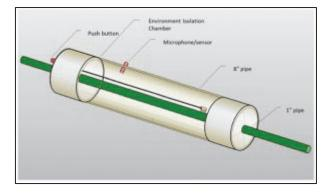
Sewer Enterprise	FY 2020
Beginning Capital Reserve Balance	\$2,662,492
Contributions for FY 2019 - 2020:	\$479,200
Planned Capital Expenditures	-\$318,000
Ending Capital Reserve Balance	\$2,823,692
Minimum Capital Reserve Balance	\$1,048,640

Capital Improvement Program

MONITORING OF WATER LINES IN EASEMENTS

- CI 101 -

Description: Sampling of water pipe segments that run through private property easements to determine condition and potential for failure. Installation of pressure/flow monitoring devices on distribution main to detect signs of failure in pipe segment.



Justification:	Water main breaks in areas where the District's distribution system runs through private property may be costly to address repairs and damage caused if not detected early. Pipe sampling and installing detection monitoring devices will help staff address issues in these segments early.
Operations Impact:	Monitoring devices will have ongoing service costs.
Begin:	2019 – Q4

End: 2020 – Q4

Funding Allocation	Allocation
Water	100%
Sewer	
Solid Waste	

Project Schedule	Expended	Carryover	FY 2020	FY 2021	FY 2022	FY 2023	FY 2024	Total
Design		\$20,000						
Construction			\$40,000					
		\$20,000	\$40,000					\$60,000

WELL AMI MONITORING

- CI 102 -

Description: Installation of a Ranch Systems automatic meter reading device for groundwater consumption reporting. Contingent upon District's plans to continue well operation.



Justification:	All wells in the basin are required to be outfitted with Ranch Systems AMI by October of 2020.
Operations Impact:	N/A
Begin:	2019 – Q4

End:	2020 – Q2


Funding Allocation	Allocation
Water	100%
Sewer	
Solid Waste	

Project Schedule	Expended	Carryover	FY 2020	FY 2021	FY 2022	FY 2023	FY 2024	Total
Design								
Construction		\$10,000						
		\$10,000						\$10,000

PHWA IMPROVEMENTS

- CI 102 -

Description: District's share of capital improvement needs at the PHWA Brackish Water Reclamation Demonstration Facility.



Justification: Reinvestment in the PHWA facility will be required to prolong the life of the treatment equipment. The District will be responsible for its capacity share of the improvements.

Operations Impact: N/A Begin: 2020 End: 2023


Funding Allocation	Allocation
Water	100%
Sewer	
Solid Waste	

Project Schedule	Expended	Carryover	FY 2020	FY 2021	FY 2022	FY 2023	FY 2024	Total
Design								
Construction			\$120,000	\$200,000	\$150,000	\$40,000	\$40,000	\$550,000
			\$120,000	\$200,000	\$150,000	\$40,000	\$40,000	\$550,000

I&I REDUCTION – GRAVITY MAIN IMPROVEMENTS & MANHOLE REHAB

- CI 201 -

Description: Repair and/or relining of VCP in areas where cracking or breaking has occurred. Rehabilitation of manholes. Problem areas will be identified by CCTV inspection (MI 204).



Justification:	Repairing cracks and joints prevents unwanted infiltration, exfiltration,
	and reduced pumping/treatment costs.

Operations Impact: Potential for less pumping and treatment costs as a result of reduced infiltration flows.

 Begin:
 2019 – Q3

 End:
 2020 – Q2


Funding Allocation	Allocation
Water	
Sewer	100%
Solid Waste	

Project Schedule	Expended	Carryover	FY 2020	FY 2021	FY 2022	FY 2023	FY 2024	Total
Design			\$75,000			\$50,000		
Construction				\$420,000			\$200,000	
			\$75,000	\$420,000		\$50,000	\$200,000	\$745,000

SEWER LIFT STATION AND PUMP STATION REHABILITATION

- CI 202 -

Description: Signification upgrades /rehab of the District's seven sewer lift stations to address mechanical, electrical, safety, structural, and instrumentation needs.



Justification:	Project ensures the longevity and continued operation of the District's sewer lift stations, maintains compliance with regulatory standards, and improves worker safety.
Operations Impact:	Improvements will address operational reliability and longevity of sewer lift stations.
Begin: End:	2019 2023

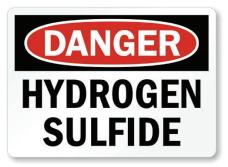
Funding Allocation	Allocation
Water	
Sewer	100%
Solid Waste	

Project Schedule	Expended	Carryover	FY 2020	FY 2021	FY 2022	FY 2023	FY 2024	Total
Design			\$60,000		\$40,000			
Construction				\$320,000	60,000	\$250,000		
			\$60,000	\$320,000	\$100,000	\$250,000		\$750,000

HYDROGEN SULFIDE REDUCTION

- CI 205 -

Description: Treatment of wastewater flows in the collection system to reduce odor and pipe corrosion.



Justification:	May be required by City of Oxnard in future (prior to discharge point into City's collection system). Will help maintain newly relined segments of gravity lines (CI 201).
Operations Impact:	Staff will need to maintain equipment required for chemical dosing and treatment.
Begin: End:	2020 – Q3 2021 – Q2

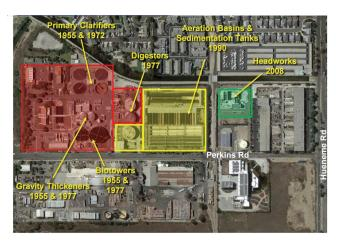
Funding Allocation	Allocation
Water	
Sewer	100%
Solid Waste	

Project Schedule	Expended	Carryover	FY 2020	FY 2021	FY 2022	FY 2023	FY 2024	Total
Design				\$10,0000				
Construction				\$90,000				
				\$100,000				\$100,000

OXNARD WASTEWATER PLANT IMPROVEMENTS

- CI 206 -

Description: District's share of the necessary upgrades to the City of Oxnard's Wastewater Treatment Plant.



Justification:

The District owns nearly 2% of the wastewater plant's capacity for treatment of its wastewater flows.

Operations Impact: N/A

Begin: End:

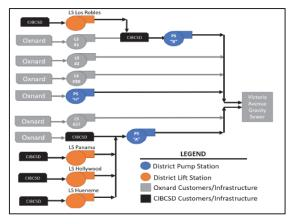
Funding Allocation	Allocation
Water	
Sewer	100%
Solid Waste	

Project Schedule	Expended	Carryover	FY 2020	FY 2021	FY 2022	FY 2023	FY 2024	Total
Design								
Construction			\$0	\$200,000	\$200,000	\$300,000	\$600,000	
			\$0	\$200,000	\$200,000	\$300,000	\$600,000	\$1,300,000

WASTEWATER FLOW METER INSTALLATION

- CI 208 -

Description: Engineering design and flow monitoring installation at sewer lift stations where necessary. Project goals are to support the mission of the 2nd Amendment to the Wastewater Transportation Agreement between District and City of Oxnard. Project will help determine actual flows and strengths generated by each agency and will assign costs accordingly.



Justification: Helps accomplish goal of assigning wastewater conveyance and treatment costs to the appropriate agency.

Begin:	2019
End:	2021

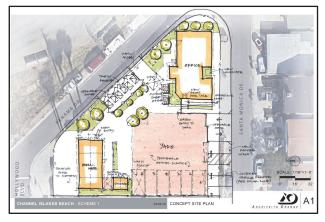
Funding Allocation	Allocation
Water	
Sewer	100%
Solid Waste	

Project Schedule	Expended	Carryover	FY 2020	FY 2021	FY 2022	FY 2023	FY 2024	Total
Design	\$19,000	\$16,000	\$40,000					
Construction				\$10,000				
	\$19,000	\$16,000	\$40,000	\$10,000				\$85,000

YARD & BUILDING IMPROVEMENTS

- CI 402 -

Description: Renovation or reconstruction of the District's main facility and yard. Project includes architectural design sessions, concept drawings, plan submittal, and construction.



Justification: Project will address code and ADA Compliance issues at District's main facility.

Begin:	2019
End:	2022

Funding Allocation	Allocation
Water	50%
Sewer	50%
Solid Waste	

Project Schedule	Expended	Carryover	FY 2020	FY 2021	FY 2022	FY 2023	FY 2024	Total
Design	\$22,000	\$28,000	\$125,000					
Construction				\$925,000				
	\$22,000	\$28,000	\$125,000	\$925,000				\$1,100,000

AIR COMPRESSOR UNIT REPLACEMENT

- CI 501 -

Description: Replacement of the District's air compressor unit that has reached the end of its useful life.



Justification: Air compressor used in routine maintenance activities.

Operations Impact:

Begin:2019End:2019

Funding Allocation	Allocation
Water	50%
Sewer	50%
Solid Waste	

Project Schedule	Expended	Carryover	FY 2020	FY 2021	FY 2022	FY 2023	FY 2024	Total
Procurement			\$12,000					\$12,000

CHANGEABLE MESSAGE SIGN

- CI 502 -

Description: Procurement of a changeable message sign for use during capital projects, special events, and emergency repairs.



Justification: Promotes public awareness and employee roadway safety.

Begin:	2019
End:	2019

Funding Allocation	Allocation
Water	50%
Sewer	50%
Solid Waste	

Project Schedule	Expended	Carryover	FY 2020	FY 2021	FY 2022	FY 2023	FY 2024	Total
Procurement			\$15,000					\$15,000

CRANE TRUCK

- CI 503 -

Description: Replacement of a 2002 Crane Truck that has reached the end of its useful life.



Justification: District routinely uses its existing crane truck for both water and sewer maintenance operations. Existing crane truck was sized for water applications prior to the District owning sewer assets. New crane truck will be appropriately sized for both water and sewer functions.

Begin:	2019
End:	2019

Funding Allocation	Allocation
Water	
Sewer	100%
Solid Waste	

Project Schedule	Expended	Carryover	FY 2020	FY 2021	FY 2022	FY 2023	FY 2024	Total
Procurement			\$90,000					\$90,000

WATER EMERGENCY RESPONSE PLAN

- MI 104 -

Description: A water emergency response plan summarizes disasters/emergencies that may occur in the water system's service area, such as: earthquake, major fire emergencies, water outages due to loss of power, water contamination, and acts of sabotage.



Justification:	Regulatory recommendation. Plan is to ensure reliable water service
	and minimize public health risks from unsafe drinking water during
	emergency events.

Begin:	2019
End:	2020

Funding Allocation	Allocation
Water	100%
Sewer	
Solid Waste	

Project Schedule	Expended	Carryover	FY 2020	FY 2021	FY 2022	FY 2023	FY 2024	Total
Design			\$12,000					
Construction								
			\$12,000					\$12,000

CCTV VIDEO INSPECTION PROGRAM

- MI 204 -

Description: Routing cleaning and videoing of the District gravity sewer collection system.



Justification: Results from the CCTV video will inform District of vulnerable areas in the sewer collection system that require repair or additional maintenance.

Begin:	2024
End:	2024

Funding Allocation	Allocation
Water	
Sewer	100%
Solid Waste	

Project Schedule	Expended	Carryover	FY 2020	FY 2021	FY 2022	FY 2023	FY 2024	Total
Design								
Construction							\$85,000	
							\$85,000	\$85,000

SEWER SYSTEM MANAGEMENT PLAN

- MI 209 -

Description: The SSMP is a document that describes the activities the District uses to manage the wastewater collection system effectively. The elements include maintenance operations, minimizing I&I, and minimizing/addressing SSOs that may occur. SSMP was last adopted in 2009.



Justification: All public agencies that own or operate sanitary sewer systems greater than one mile in length that collect and/or convey wastewater to publicly owned treatment facilities are required to have a current Sewer System Management Plan (SSMP).

Begin:	2019
End:	2020

Funding Allocation	Allocation
Water	
Sewer	100%
Solid Waste	

Project Schedule	Expended	Carryover	FY 2020	FY 2021	FY 2022	FY 2023	FY 2024	Total
Design			\$12,000					
Construction								
			\$12,000					\$12,000

WATER & SEWER RATE STUDY

- MI 404 -

 Description:
 Update to the District's 2016 Combination Water & Sewer Rate Study. Future Board direction will determine if scope will contain Financial Plan and/or Cost of Service Study. Results of the study will b
 Affordability

 Admin Ease & Customer Understanding (Simplicity)
 Conservation

Justification:The District's 5-year rate plan will end in July 2021. A cost of service
study is required every 10 years, but is often completed every 5 years.
Staff will make a recommendation on whether a cost of service study
is necessary as part of the next rate study.

Begin:	2019
End:	2019

Funding Allocation	Allocation			
Water	50%			
Sewer	50%			
Solid Waste				

Project Schedule	Expended	Carryover	FY 2020	FY 2021	FY 2022	FY 2023	FY 2024	Total
Design			\$20,000	\$25,000				
Construction								
			\$20,000	\$25,000				\$45,000